



CONTENTS

5 DOOR

03 EXTERIOR DESIGN

05 INTERIOR DESIGN

09 MAGIC SEATS

11 MODEL LINE UP

TYPE S

15 EXTERIOR DESIGN

17 INTERIOR DESIGN

21 MODEL LINE UP

5 DOOR & TYPE S

23 OPTIONS

25 PERFORMANCE

27 SAFETY

29 COLOURS

31 SPECIFICATION

41 GLOSSARY

42 THE POWER OF DREAMS



5 DOOR

HOW DO YOU GET THE BEST OF BOTH WORLDS?

At Honda we understand the importance of combining clever engineering solutions with great looks. The result is a car offering style, power, space and flexibility. It's a car that's designed to look great and make you feel great driving it.

The Civic has been built around 5 door practicality but with dynamic 3 door looks. With its hidden rear door handles and intelligent use of space on the inside, this car is very versatile. With a selection of different engines and transmissions it means you can choose the Civic to suit your driving style.



We have always believed that the most important part of the car is the driver. The Dual Zone dashboard is designed to make it as easy as possible for the driver to view the instruments whilst driving. Essential information is shown in the upper area including speed and a row of LEDs indicating fuel economy and engine revs. The lower area shows the rev counter and the Multi-Information Display. This shows everything from mileage and fuel economy figures, to the distance until the car needs refuelling and even the outside temperature. With all the buttons close by for air conditioning, stereo and cruise control,* it feels great to have so much control at your fingertips.






A GREAT DRIVING EXPERIENCE STARTS WITH GREAT COMFORT

That's why we've designed stylish front seats with built-in spine, torso and pelvis support for a firm yet comfortable feel. But the seats aren't just supportive, they're clever. Stretch your legs out and you'll find generous leg room. It's the same in the rear. It means everyone can have a comfortable journey. Dual zone air conditioning* allows you and your passenger to set different temperatures. With the 5 Door we want everyone inside to enjoy the journey as much as the driver.

*Available on 1.8 i-VTEC and 2.2 i-CTDi models only. Please refer to specification pages 31-40 to see which models these and other features appear on.









HOW DO YOU MAKE A SPACE MORE SPACIOUS?

At Honda we love challenges. It makes us think differently and it produces innovative solutions like Magic Seats. One moment they are a set of three comfortable rear seats, but with a simple lift the two seat bases can be folded up to reveal extra space. This means even awkward objects like a bicycle can be fitted in behind the driver with a simple flip of the seats. The result is a substantial 415 litres of practical rear seat space made available. And for those occasions when you have even more items to transport, the Magic Seats reveal their other feature; with the use of a single lever, the rear seats can be folded down to reveal a flat floor and more than an enormous 1,300 litres of storage space.

Within the boot area, there's hidden under floor storage to give you a further 70 litres of space. Even if the front seat is pushed back as far as it will go, the rear seat can still fold flat with the head restraints attached. So having all this space is great, but how are you going to load it all in? How about doors that open almost 90 degrees for easy access? At Honda we understand that answers sometimes come from asking the right questions.

11 12 MODEL LINE UP

CIVIC 5 DOOR Si

The Si grade is the latest addition to the Civic range. Available in 1.4 i-VTEC manual and i-SHIFT, 1.8 i-VTEC manual and automatic and 2.2 i-CTDi manual, the Si offers a range of distinctive exterior and interior features.

The iconic exterior includes colour coded body mouldings and a sporty mesh front grille. The Civic Si has striking graphite colour 17" alloy wheels* and front fog lights which are complemented by dark chrome door handles and fuel filler cap. The interior also offers stylish half leather half cloth upholstery and a USB port** for MP3 players.

The Civic Si is available in Alabaster Silver Metallic, Crystal Black Pearl, Deep Sapphire Blue Pearl and Milano Red finishes.



*17" 10-spoke alloy wheels standard on 1.8 i-VTEC and 2.2 i-CTDi grades only. 16" 5-spoke alloy wheels standard on 1.4 i-VTEC

**Always use the recommended USB flash memory device. Some USB memory devices may not work in this audio u







- 1. FOG LIGHTS
- 2. FRONT GRILLE
- 3. USB SOCKET**
- 4. HALF LEATHER HALF CLOTH SEATS
- 5. 16" ALLOY WHEELS* (standard on Civic Si 1.4 i-VTEC only)

MANY CHOICES, ALL OF THEM GOOD

With a variety of features to choose from, just read down the list and pick the grade to suit you. And if you think you'd like something more, just flick over to our Options page and choose the package that's good for you. The table below is just a summary; you can find the full specification on pages 31-40 with all the details you need to know.

	SE	5	Si	ES	EX GT
	1.4 i-VTEC Man/i-SHIFT 1.8 i-VTEC Man/Auto 2.2 i-CTDi Man	1.4 i-VTEC Man/i-SHIFT	1.8 i-VTEC Man/Auto 2.2 i-CTDi Man	1.8 i-VTEC Man/Auto 2.2 i-CTDi Man	1.8 i-VTEC Man/Auto 2.2 i-CTDi Man
16" alloy wheels	•	•	_	_	_
17" alloy wheels	0	0	•	•	•
Vehicle Stability Assist (VSA)	•	•	•	•	•
Power adjustable and heated door mirrors	•	•	•	•	•
Climate control air conditioning	•	•	•	-	-
Dual zone climate control (left:right independent)	_	_	_	•	•
Stereo CD tuner with RDS and MP3 compatibility	•	•	•	•	•
Steering wheel mounted audio controls	•	•	•	•	•
Cruise control	_	_	_	•	•
Rain sensing windscreen wipers	_	_	_	•	•
Panoramic glass roof	_	_	_	•	•
Interior and perimeter alarm (CAT 1)	_	_	_	•	•
Front fog lights	0	•	•	•	•
Power folding door mirrors	_	_	_	•	•
Colour coded body mouldings	_	•	•	_	_
USB port*	_	•	•	•	•
Leather upholstery with front heated seats	_	_	_	_	•
Half leather half cloth upholstery	-	•	•	_	_
Rear parking sensors	0	0	0	0	•
Auto dimming rear view mirror	_	_	_	_	•
Voice recognition DVD Satellite Navigation with Traffic Message Channel (TMC) and integrated Bluetooth® Hands Free Telephone (HFT) system $^\Delta$	-	-	-	-	•
High Intensity Discharge (HID) headlights	_	_	_	_	•
Automatic adjusting headlight height & headlight washers	_	_	_	_	•

In addition to the specification listed above, these grades include the following feature;


	SE-T	Si	-T	ES-T	EX GT
	1.4 i-VTEC Man/i-SHIFT 1.8 i-VTEC Man/Auto 2.2 i-CTDi Man	1.4 i-VTEC Man/i-SHIFT	1.8 i-VTEC Man/Auto 2.2 i-CTDi Man	1.8 i-VTEC Man/Auto 2.2 i-CTDi Man	1.8 i–VTEC Man/Auto 2.2 i-CTDi Man
Solid State Drive (SSD) Integrated Satellite Navigation with Traffic Message Channel (TMC) and integrated Bluetooth® Hands Free Telephone (HFT) system $^{\Delta}$	•	•	•	•	_

^{*}Always use the recommended USB flash memory device. Some USB memory devices may not work in this audio unit. ^For a list of compatible phones, please refer to www.hondahandsfree.com

• standard o optional – not available



- 1. 17" ALLOY WHEELS 2. PANORAMIC GLASS ROOF 3. STEREO CD TUNER
 - 4. DUAL ZONE CLIMATE CONTROL
 - 5. STEERING WHEEL MOUNTED AUDIO CONTROLS
 - 6. INTEGRATED SATELLITE NAVIGATION



For information on which grades these and other features are available on, please refer to the specification table on the opposite page.





Nearby POI





TYPE S

REAL ROAD PRESENCE

The Type S is impressive with its distinct looks and striking lines. Its features are both powerful and modern, from the integrated indicators in the door mirrors to the triangular door handles and twin exhausts. The wire mesh grille echoes the race bred Type R and the matching coloured body kit adds a dynamic presence.

17" alloys* enhance the sporty look and improvements to the design of the rear light clusters bring an added edge to the contemporary styling.

*17" alloy wheels standard on 1.8 i-VTEC and 2.2 i-CTDi grades only. 16" alloy wheels standard on 1.4 i-VTEC grades.

FOCUSED ON DRIVING

Through our racing heritage, we have drawn on knowledge of how drivers absorb information whilst keeping their focus on the road. From this, we've created the Dual Zone dashboard and curved driver zone which resembles a cockpit of a racing car.

The lower zone shows the rev counter and the Multi-Information Display shows average speed, fuel consumption and outside temperature. The climate control and steering wheel mounted controls for the audio and cruise control* are all close to hand, which means you're able to concentrate on the road whilst enjoying the drive.





The cockpit in the Type S features both an auxiliary socket (MP3 connection) and a Deflation Warning System. Sporty Alcantara seats hold you in the perfect position for driving, making long or short journeys a pleasure.



TAILOR YOUR DREAMS

With a variety of features to choose from, just read down the list and pick the grade to suit you. And if you think you'd like something more, just flick over to our Options page and choose the package that's good for you. The table below is just a summary; you can find the full specification on pages 31-40 with all the details you need to know.

		TYF	PE S		TYPE S GT	
		1.4 i-VTEC Manual	1.4 i-VTEC i-SHIFT	1.8 i-VTEC Manual	1.8 i-VTEC i-SHIFT	2.2 i-CTDi Manual
	16" alloy wheels	•	•	-	_	-
4	17" alloy wheels	_	_	•	•	•
	18" alloy wheels	_	_	0	0	0
	Dual front, side and curtain Supplemental Restraint System (SRS) airbags	•	•	•	•	•
	Anti-lock Braking System (ABS)	•	•	•	•	•
	Electronic Brake-force Distribution (EBD)	•	•	•	•	•
	Vehicle Stability Assist (VSA)	•	•	•	•	•
	Leather multi-function steering wheel	•	•	•	•	•
	Power adjustable and heated door mirrors	•	•	•	•	•
	Climate control air conditioning	•	•	_	_	_
	Stereo CD tuner with RDS and MP3 compatibility	•	•	•	•	•
2	Alcantara fabric upholstery	•	•	•	•	•
3	Drilled aluminium sports pedals	•	•	•	•	•
1	Cruise control	_	_	•	•	•
	Perimeter alarm	•	•	_	_	_
	Interior and perimeter alarm (CAT 1)	_	_	•	•	•
	Automatic headlights with dusk sensor	_	_	•	•	•
	Power folding door mirrors	_	_	•	•	•
	Panoramic glass roof	_	_	•	•	•
5	Front fog lights	0	0	•	•	•
	Rain sensing windscreen wipers	_	_	•	•	•
	Dual zone climate control	_	_	•	•	•
	USB port for MP3 connection*	_	_	•	•	•
	Rear parking sensors	0	0	0	0	0

In addition to the specification listed above, these grades include the following feature;

		TYP	E S-T			
		1.4 i-VTEC Manual	1.4 i-VTEC i-SHIFT	1.8 i-VTEC Manual	1.8 i-VTEC i-SHIFT	2.2 i-CTDi Manual
6	Solid State Drive (SSD) Integrated Satellite Navigation with Traffic Message Channel (TMC) and integrated Bluetooth 0 Hands Free Telephone (HFT) system $^{\Delta}$	•	•	•	•	•

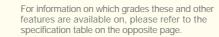
^{*}Always use the recommended USB flash memory device. Some USB memory devices may not work in this audio unit.

^AFor a list of compatible phones, please refer to www.hondahandsfree.com




- 1. CRUISE CONTROL
- 2. ALCANTARA SEAT FABRIC
- 3. DRILLED ALUMINIUM SPORTS PEDALS
- 4. 17" ALLOY WHEELS
- 5. FRONT FOG LIGHTS
- 6. INTEGRATED SATELLITE NAVIGATION
















[•] standard o optional - not available

MAKE THE MOST OF YOUR CIVIC

Enhance your Civic by choosing one of three option packs, for either 5 Door or Type S.













1. PREMIUM PACK

The Premium Pack includes the following items:

Stainless steel door step garnishes
Front and rear mudguards
Body coloured door protectors
Elegance floor carpets





2. ELITE PACK

The Elite Pack contains the same items as the Premium Pack, but also comes with rear parking sensors to help you park in those awkward spaces. The Elite Pack therefore includes:

Stainless steel door step garnishes
Front and rear mudguards
Body coloured door protectors
Elegance floor carpets

Plus

Rear parking sensors

3. ELITE PLUS PACK*

In addition to the Elite Pack, this comes with a Hands Free Bluetooth® Kit, so you can stay safely in contact. Together the contents of the Elite Plus Pack are:

Stainless steel door step garnishes
Front and rear mudguards
Body coloured door protectors
Elegance floor carpets
Rear parking sensors

Plus

Hands Free Bluetooth® Kit









1. STYLE PACK

The Style Pack adds the following items to your car:

Aluminium fuel filler cap
Elegance floor carpets
Blue ambient front footwell lighting



2. ICON PACK

The Icon Pack contains the same three items as the Style Pack, but also comes with rear parking sensors to help you park in those awkward spaces. The Icon Pack contains:

Aluminium fuel filler cap
Elegance floor carpets
Blue ambient front footwell lighting
Plus
Rear parking sensors

3. ICON PLUS PACK**

The Icon Plus Pack has all of the contents of the Icon Pack and also a Bluetooth® Kit so you can make hands free calls. This pack includes:

Aluminium fuel filler cap
Elegance floor carpets
Blue ambient front footwell lighting
Rear parking sensors

Plus

Hands Free Bluetooth® Kit

*Not available on SE-T, Si-T, ES-T and EX GT grades.



AN EXTRAORDINARY CAR NEEDS AN EXTRAORDINARY ENGINE

At Honda we understand that everybody has their own driving style and preferences. To give you a choice we have made a selection of different engines and transmissions available in the Civic.

The efficient 1.4 i-VTEC petrol engine uses our innovative variable valve timing and lift control, which helps it to deliver optimum fuel economy at low revs and more power at high revs. It is available in both the 5 Door and Type S, with our next generation 6-speed i-SHIFT Automated Manual Transmission. With technology that allows you to choose the way you want to drive, it's been designed to give smooth and quick changes between gears, while improving fuel economy and emissions. There's a fully automatic mode for a relaxed drive or a manual mode where you can change gear using the gear shift or the steering wheel mounted paddle shifts.

The 1.4 i-VTEC is also available with a manual gearbox with six gears for improved efficiency at high speeds.

The more powerful 1.8 i-VTEC petrol engine uses the same innovative technology as the 1.4 i-VTEC. This allows it to have the efficiency of a 1.6 litre engine at low revs, but the power of a larger engine at high revs. The 5 Door 1.8 i-VTEC is available with a refined 5-speed automatic transmission to deliver a smooth driving experience. Or if you prefer, there is the more involving 6-speed manual gearbox.

The Type S engine is available with either a 6-speed manual gearbox or our new next-generation 6-speed i-SHIFT Automated Manual Transmission. For an even more engaging drive, the 1.8 i-VTEC engine i-SHIFT has a sports button, which when pressed makes the engine rev higher before shifting up to the next gear.

The 5 Door and Type S are also available with the powerful 2.2 i-CTDi diesel engine that combines 340Nm of torque and 140PS. Made from aluminium, it is lightweight, which also helps it to deliver excellent fuel economy and maintain low CO_2 emissions, and is available with a 6-speed manual gearbox.

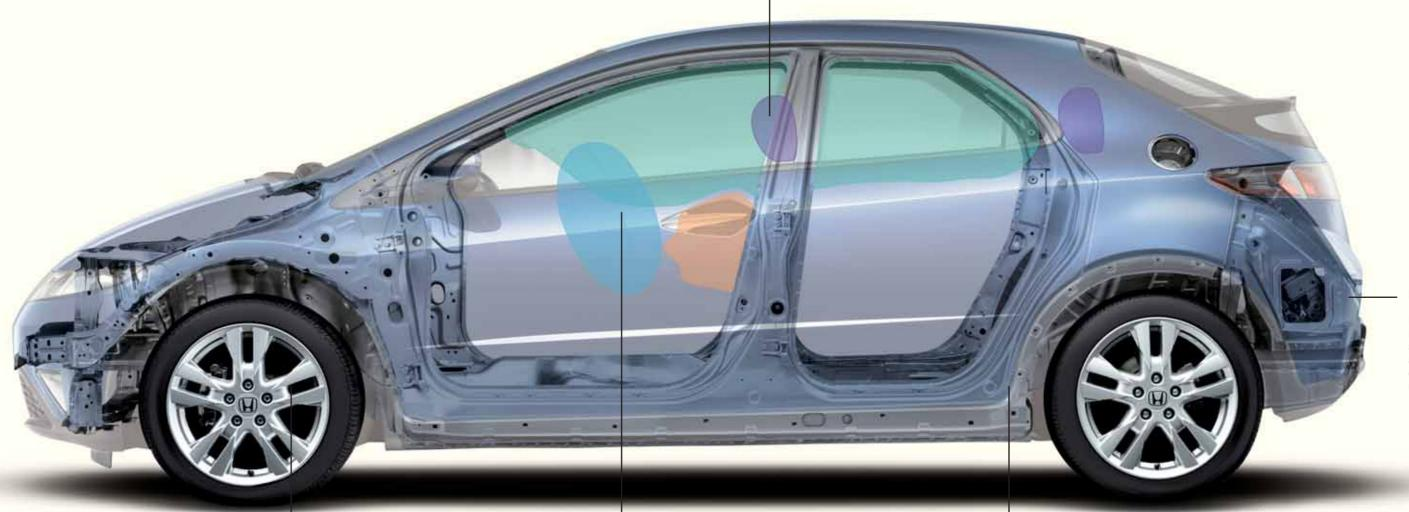
SAFETY AS STANDARD

Safety is one of the key considerations in every car we make. The Civic family has been awarded the maximum five star rating after independant crash testing from Euro NCAP, making it one of the UK's safest cars.

Engineered around an innovative Advanced Compatibility Engineering (ACE) body structure, which helps disperse energy across the body frame in the event of a collision. This helps protect everyone inside from frontal impacts, absorbing the energy and keeping you safe. Multiple airbags, Anti-lock Braking System (ABS), Electronic Brake-force Distribution (EBD) and Vehicle Stability Assist (VSA) all come as standard for additional peace of mind.

Active Front Head Restraints

Active front head restraints respond to impact from behind, moving forward with the seat to cushion the head and help to prevent whiplash.



Rear Parking Sensors*

Rear parking sensors make it easier to park in awkward spaces. A beep alerts you as you get closer to other objects to help avoid unwanted bumps.

Deflation Warning System (DWS)

The Deflation Warning System monitors tyre pressure and lets you know if you need to check your tyres.

Airbags

The Civic has been fitted with Dual Supplemental Restraint System (SRS) airbags all around the cabin. This helps protect everyone inside in the event of a collision.

ISOFix

Rear outer seats feature ISOFix mounting and tether points. This allows you to fix an ISOFix child car seat securely.

TAKE YOUR PICK

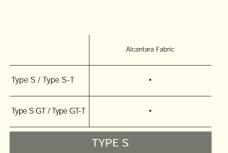
Seven colours, seven different impressions. Hot blooded red, or deep and mysterious black. Or how about a distinguished bold blue?
Whichever colour you choose, there is one to match your own personality.
Which one are you?

The following tables show which upholstery is available with the grade of your choice.

The 5 door Si comes as standard with half leather half cloth upholstery and is available in Alabaster Silver Metallic, Crystal Black Pearl, Deep Sapphire Blue Pearl and Milano Red finishes.


	Black Fabric	Half Leather Half Cloth	Black Leather	lvory Leather
SE / SE-T	•	-	-	-
Si / Si-T	-	•	-	-
ES / ES-T	•	-	-	-
EX GT	-	-	•	•*

5 DOOR















Please check colour availability with your local Honda Dealer.



^{*}Ivory leather is not available with Milano Red.

31 32 SPECIFICATION

	5 DOOR											
	1.4 i-VTEC SE Man/i-SHIFT	1.4 i-VTEC Si Man/i-SHIFT	1.8 i-VTEC SE Man/Auto	1.8 i-VTEC Si Man/Auto	1.8 i-VTEC ES Man/Auto	1.8 i-VTEC EX GT Man/Auto	2.2 i-CTDi SE Manual	2.2 i-CTDi Si Manual	2.2 i-CTDi ES Manual	2.2 i-CTDi EX GT Manual		
Engine												
Туре	SOHC	SOHC	SOHC	SOHC	SOHC	SOHC	DOHC	DOHC	DOHC	DOHC		
Displacement	1339	1339	1799	1799	1799	1799	2204	2204	2204	2204		
Maximum power (PS @ rpm)	100 @ 6000	100 @ 6000	140 @ 6300	140 @ 6300	140 @ 6300	140 @ 6300	140 @ 4000	140 @ 4000	140 @ 4000	140 @ 4000		
Maximum torque (Nm @ rpm)	127 @ 4800	127 @ 4800	174 @ 4300	174 @ 4300	174 @ 4300	174 @ 4300	340 @ 2000	340 @ 2000	340 @ 2000	340 @ 2000		
Fuel type	Petrol	Petrol	Petrol	Petrol	Petrol	Petrol	Diesel	Diesel	Diesel	Diesel		
Fuel Economy [†]												
Urban (mpg)	38.7 / 40.9	38.7 / 40.9	32.8 / 28.8	32.1 / 28.2	32.1 / 28.2	32.1 / 28.2	43.5	42.2	42.2	42.2		
Urban (L/100km)	7.3 / 6.9	7.3 / 6.9	8.6 / 9.8	8.8 / 10.0	8.8 / 10.0	8.8 / 10.0	6.5	6.7	6.7	6.7		
Extra urban (mpg)	56.5 / 55.4	56.5 / 55.4	51.4 / 50.4	51.4 / 48.7	51.4 / 48.7	51.4 / 48.7	65.7	62.8	62.8	62.8		
Extra urban (L/100km)	5.0 / 5.1	5.0 / 5.1	5.5 / 5.6	5.5 / 5.8	5.5 / 5.8	5.5 / 5.8	4.3	4.5	4.5	4.5		
Combined (mpg)	47.9 / 49.6	47.9 / 49.6	42.8 / 39.8	42.2 / 38.7	42.2 / 38.7	42.2 / 38.7	55.4	53.3	53.3	53.3		
Combined (L/100km)	5.9 / 5.7	5.9 / 5.7	6.6 / 7.1	6.7 / 7.3	6.7 / 7.3	6.7 / 7.3	5.1	5.3	5.3	5.3		
CO ₂ (g/km)	135 / 132	135 / 132	152 / 165	155 / 169	155 / 169	155 / 169	134	139	139	139		
Transmission												
6-speed manual	•/-	•/-	•/-	•/_	•/-	•/-	•	•	•	•		
6-speed i-SHIFT (Automated Manual Transmission)	-/•	-/•	_	_	_	_	_	_	_	_		
5-speed automatic	_	_	-/•	_/•	-/•	-/•	_	-	_	_		
Performance												
Acceleration 0-62 mph (secs)	13.0 / 15.0	13.0 / 15.0	8.9 / 11.0	8.9 / 11.0	8.9 / 11.0	8.9 / 11.0	8.7	8.7	8.7	8.7		
Maximum speed (mph)	110 / 110	110 / 110	127 / 122	127 / 122	127 / 122	127 / 122	127	127	127	127		
Weights and Capacities												
Boot capacity seats up (litres, VDA method)	485	485	485	485	485	485	485	485	485	485		
Boot capacity seats down (litres, VDA method)	1352	1352	1352	1352	1326	1326	1352	1352	1326	1326		
Fuel tank (litres)	50	50	50	50	50	50	50	50	50	50		
Kerb weight (kg)	1244 / 1247	1244 / 1247	1321 / 1357	1321 / 1357	1321 / 1357	1321 / 1357	1468	1468	1468	1468		
Turning circle – kerb to kerb (m)	10.2	10.2	10.2	11.1	11.1	11.1	10.6	11.1	11.1	11		
Maximum towing weight with brakes (kg)*	1200 / 1200	1200 / 1200	1400 / 1000	1400 / 1000	1400 / 1000	1400 / 1000	1500	1500	1500	1500		
Maximum towing weight without brakes (kg)*	500	500	500	500	500	500	500	500	500	500		
Maximum load weight (kg)	1690 / 1690	1690 / 1690	1750 / 1800	1750 / 1800	1750 / 1800	1750 / 1800	1890	1890	1890	1890		
Maximum roof load (kg)	80	80	80	80	55	55	80	80	55	55		

• standard o optional – not available

		TYPE S			
	1.4 i-VTEC Type S Manual	1.4 i-VTEC Type S i-SHIFT	1.8 i-VTEC Type S GT Manual	1.8 i-VTEC Type S GT i-SHIFT	2.2 i-CTDi Type S GT Manual
Engine					
Туре	SOHC	SOHC	SOHC	SOHC	DOHC
Displacement	1339	1339	1799	1799	2204
Maximum power (PS @ rpm)	100 @ 6000	100 @ 6000	140 @ 6300	140 @ 6300	140 @ 4000
Maximum torque (Nm @ rpm)	127 @ 4800	127 @ 4800	174 @ 4300	174 @ 4300	340 @ 2000
Fuel type	Petrol	Petrol	Petrol	Petrol	Diesel
Fuel Economy [†]					
Urban (mpg)	38.7	40.9	32.1	33.6	42.8
Urban (L/100km)	7.3	6.9	8.8	8.4	6.6
Extra urban (mpg)	56.5	55.4	51.4	54.3	65.7
Extra urban (L/100km)	5.0	5.1	5.5	5.2	4.3
Combined (mpg)	47.9	49.6	42.2	44.1	55.4
Combined (L/100km)	5.9	5.7	6.7	6.4	5.1
CO ₂ (g/km)	135	132	155	152	136
Transmission					
6-speed manual	•	_	•	_	•
6-speed i-SHIFT (Automated Manual Transmission)	_	•	_	•	_
Performance					
Acceleration 0-62 mph (secs)	13.0	15.0	8.9	10.9	8.7
Maximum speed (mph)	110	110	127	127	127
Weights and Capacities					
Boot capacity seats up (litres, VDA method)	485	485	485	485	485
Fuel tank (litres)	50	50	50	50	50
Kerb weight (kg)	1245	1249	1317	1320	1453
Turning circle – kerb to kerb (m)	10.2	10.2	11.1	11.1	11.1
Maximum towing weight with brakes (kg)*	1200	1200	1400	1400	1500
Maximum roof load (kg)	80	80	55	55	55
Dimensions					
Length (mm)	4270	4270	4270	4270	4270
Width including door mirrors (mm)	2046	2046	2046	2046	2046
Width excluding door mirrors (mm)	1785	1785	1785	1785	1785

• standard o optional – not available

[†]Fuel economy: This test is designed to give an indication of on road fuel consumption. For a detailed explanation, please refer to the glossary on page 41.

^{*} Maximum towing weights are based on the ability of the car, with two occupants of 75kg each, to restart on a 12% gradient at sea level. At altitudes in excess of 1500 metres, engine output may drop with a reduction in towing capability. Extra weight, such as additional passengers or luggage, should also be deducted from the maximum towing weight.

			5 DO	OR						
	1.4 i-VTEC SE Man/i-SHIFT	1.4 i-VTEC Si Man/i-SHIFT	1.8 i-VTEC SE Man/Auto	1.8 i-VTEC Si Man/Auto	1.8 i-VTEC ES Man/Auto	1.8 i-VTEC EX GT Man/Auto	2.2 i-CTDi SE Manual	2.2 i-CTDi Si Manual	2.2 i-CTDi ES Manual	2.2 i-CTDi EX GT Manual
Dimensions										
Length (mm)	4255	4255	4255	4255	4255	4255	4255	4255	4255	4255
Width including door mirrors (mm)	2046	2046	2046	2046	2046	2046	2046	2046	2046	2046
Width excluding door mirrors (mm)	1765	1765	1765	1765	1765	1765	1765	1765	1765	1765
Height excluding aerial (mm)	1460	1460	1460	1460	1460	1460	1460	1460	1460	1460
Wheelbase (mm)	2620	2620	2620	2620	2620	2620	2620	2620	2620	2620
Wheels and Tyres										
16" alloy wheels	•	•	•	-	-	-	•	_	-	-
17" alloy wheels	0	0	0	•	•	•	0	•	•	•
18" alloy wheels	_	_	_	0	0	0	_	0	0	0
Tyres	205/55 R16	205/55 R16	205/55 R16	225/45 R17	225/45 R17	225/45 R17	205/55 R16	225/45 R17	225/45 R17	225/45 R17
Wheels	16x6½J	16x61/2J	16x6½J	17x7J	17x7J	17x7J	16x6½J	17x7J	17x7J	17x7J
Instant Mobility System (IMS) repair kit	•	•	•	•	•	•	•	•	•	•
Space saver spare wheel	0	0	0	0	0	0	0	0	0	0
Instruments and Controls										
Multi-function driver computer	•	•	•	•	•	•	•	•	•	•
Paddle shift gear selector	-/•	-/•	_	_	_	_	_	_	_	_
Shift light indicator	•/-	•/-	•/-	•/-	•/-	•/-	•	•	•	•
Adjustable dashboard illumination	•	•	•	•	•	•	•	•	•	•
Cruise control	_	-	_	_	•	•	_	_	•	•
Digital odometer (A / B trip)	•	•	•	•	•	•	•	•	•	•
Digital fuel consumption display	•	•	•	•	•	•	•	•	•	•
Audible headlight on reminder	•	•	•	•	•	•	•	•	•	•
Engine start button	•	•	•	•	•	•	•	•	•	•
Internally adjustable headlight height	•	•	•	•	•	•	•	•	•	•
Tachometer (rev counter)	•	•	•	•	•	•	•	•	•	•
Front interior welcome light	•	•	•	•	•	•	•	•	•	•
Fuel filler release cap	•	•	•	•	•	•	•	•	•	•
External temperature gauge (built into odometer)	•	•	•	•	•	•	•	•	•	•
Digital clock (built into audio system)	•	•	•	•	•	•	•	•	•	•
Automatic adjusting headlight height	_	-	_	-	-	•	_	_	-	•
Front map lights	•	•	•	•	•	•	•	•	•	•
Low fuel warning light	•	•	•	•	•	•	•	•	•	•
Safety										
Dual front, side and curtain Supplemental Restraint System (SRS) airbags	•	•	•	•	•	•	•	•	•	•
Anti-lock Braking System (ABS)	•	•	•	•	•	•	•	•	•	•

		TYPE S			
	1.4 i-VTEC Type S Manual	1.4 i-VTEC Type S i-SHIFT	1.8 i-VTEC Type S GT Manual	1.8 i-VTEC Type S GT i-SHIFT	2.2 i-CTDi Type S GT Manual
Height excluding aerial (mm)	1460	1460	1460	1460	1460
Wheelbase (mm)	2620	2620	2620	2620	2620
Wheels and Tyres					
16" alloy wheels	•	•	-	_	-
17" alloy wheels	_	_	•	•	•
18" alloy wheels	_	_	0	0	0
Tyres	205/55 R16	205/55 R16	225/45 R17	225/45 R17	225/45 R17
Wheels	16x61/2J	16x6½J	17x7J	17x7J	17x7J
Instant Mobility System (IMS) repair kit	•	•	•	•	•
Space saver spare wheel	0	0	0	0	0
nstruments and Controls					
Multi-function driver computer	•	•	•	•	•
Paddle shift gear selector	-	•	_	•	_
Shift light indicator	•	_	•	_	•
Adjustable dashboard illumination	•	•	•	•	•
Cruise control	_	_	•	•	•
Digital odometer (A / B trip)	•	•	•	•	•
Digital fuel consumption display	•	•	•	•	•
Audible headlight on reminder	•	•	•	•	•
Engine start button	•	•	•	•	•
Internally adjustable headlight height	•	•	•	•	•
Tachometer (rev counter)	•	•	•	•	•
Front interior welcome light	•	•	•	•	•
Fuel filler release cap	•	•	•	•	•
External temperature gauge (built into odometer)	•	•	•	•	•
Digital clock (built into audio system)	•	•	•	•	•
nternally adjustable headlight height	•	•	•	•	•
Front map lights	•	•	•	•	•
Low fuel warning light	•	•	•	•	•
Safety					
Dual front, side and curtain Supplemental Restraint System (SRS) airbags	•	•	•	•	•
Anti-lock Braking System (ABS)	•	•	•	•	•
Electronic Brake-force Distribution (EBD)	•	•	•	•	•
Emergency Brake Assist (EBA)	•	•	•	•	•
Hill Start Assist (HSA)	_	•	_	•	_
Active front head restraints	•	•	•	•	•

• standard o optional - not available

• standard o optional - not available

			5 DO	OR						
	1.4 i-VTEC SE Man/i-SHIFT	1.4 i-VTEC Si Man/i-SHIFT	1.8 i-VTEC SE Man/Auto	1.8 i-VTEC Si Man/Auto	1.8 i-VTEC ES Man/Auto	1.8 i-VTEC EX GT Man/Auto	2.2 i-CTDi SE Manual	2.2 i-CTDi Si Manual	2.2 i-CTDi ES Manual	2.2 i-CTD EX GT Manual
Electronic Brake-force Distribution (EBD)	•	•	•	•	•	•	•	•	•	•
Emergency Brake Assist (EBA)	•	•	•	•	•	•	•	•	•	•
Hill Start Assist (HSA)	_/•	_/•	_	_	_	_	_	_	_	_
Active front head restraints	•	•	•	•	•	•	•	•	•	•
Three rear head restraints	•	•	•	•	•	•	•	•	•	•
Dual tone horn	•	•	•	•	•	•	•	•	•	•
High level rear brake light	•	•	•	•	•	•	•	•	•	•
Side impact protection beams	•	•	•	•	•	•	•	•	•	•
Front seatbelt pre-tensioners	•	•	•	•	•	•	•	•	•	•
5 x 3-point seatbelts	•	•	•	•	•	•	•	•	•	•
ISOFix child seat restraint mechanism	•	•	•	•	•	•	•	•	•	•
Headlight washers	_	-	_	-	-	•	_	_	_	•
Front ventilated disc brakes	•	•	•	•	•	•	•	•	•	•
Rear disc brakes	•	•	•	•	•	•	•	•	•	•
Rear parking sensors	0	0	0	0	0	•	0	0	0	•
Vehicle Stability Assist (VSA)	•	•	•	•	•	•	•	•	•	•
Deflation Warning System (DWS)	•	•	•	•	•	•	•	•	•	•
Drive By Wire throttle (DBW)	•	•	•	•	•	•	-	-	_	_
Security										
Parcel shelf	•	•	•	•	•	•	•	•	•	•
Rolling code ECU engine immobiliser	•	•	•	•	•	•	•	•	•	•
Honda superlocks (deadlocks)	•	•	•	•	•	•	•	•	•	•
Externally visible Vehicle Identification Number (VIN)	•	•	•	•	•	•	•	•	•	•
Remote keyless entry	•	•	•	•	•	•	•	•	•	•
Central locking	•	•	•	•	•	•	•	•	•	•
High security integrated audio	•	•	•	•	•	•	•	•	•	•
Glovebox	•	•	•	•	•	•	•	•	•	•
Locking wheelnuts	•	•	•	•	•	•	•	•	•	•
Perimeter alarm	•	•	•	•	_	_	•	•	_	_
Interior and perimeter alarm (CAT 1)	_	_	_	-	•	•	-	_	•	•
Exterior										
Body coloured door mirrors	•	•	•	•	•	•	•	•	•	•
Front silver door handles / Fuel lid	•	q	•	P	•	•	•	q	•	•
Rear sash mounted door handles	•	•	•	•	•	•	•	•	•	•
Colour coded body mouldings	_	•	-	•	-	-	-	•	-	-
Electric adjustable and heated door mirrors	•	•	•	•	•	•	•	•	•	•
Electric folding door mirrors	_	_	_	_	•	•	_	_	•	•

		TYPE S			
	1.4 i-VTEC Type S Manual	1.4 i-VTEC Type S i-SHIFT	1.8 i-VTEC Type S GT Manual	1.8 i-VTEC Type S GT i-SHIFT	2.2 i-CTDi Type S GT Manual
Three rear head restraints	•	•	•	•	•
Dual tone horn	•	•	•	•	•
High level rear brake light	•	•	•	•	•
Side impact protection beams	•	•	•	•	•
Front seatbelt pre-tensioners	•	•	•	•	•
5 x 3-point seatbelts	•	•	•	•	•
ISOFix child seat restraint mechanism	•	•	•	•	•
Front ventilated disc brakes	•	•	•	•	•
Rear disc brakes	•	•	•	•	•
Rear parking sensors	0	0	0	0	0
Vehicle Stability Assist (VSA)	•	•	•	•	•
Deflation Warning System (DWS)	•	•	•	•	•
Drive By Wire throttle (DBW)	•	•	•	•	_
Security					
Parcel shelf	•	•	•	•	•
Rolling code ECU engine immobiliser	•	•	•	•	•
Honda superlocks (deadlocks)	•	•	•	•	•
Externally visible Vehicle Identification Number (VIN)	•	•	•	•	•
Remote keyless entry	•	•	•	•	•
Central locking	•	•	•	•	•
High security integrated audio	•	•	•	•	•
Glovebox	•	•	•	•	•
Locking wheelnuts	•	•	•	•	•
Perimeter alarm	•	•	_	_	_
Interior and perimeter alarm (CAT 1)	_	_	•	•	•
Exterior					
Body coloured door mirrors	•	•	•	•	•
Front silver door handles / Fuel lid	•	•	•	•	•
Electric adjustable and heated door mirrors	•	•	•	•	•
Electric folding door mirrors	-	_	•	•	•
Panoramic glass roof	_	_	•	•	•
Front fog lights	0	0	•	•	•
Single chrome exhaust	•	•	_	_	_
Twin chrome exhaust	_	_	•	•	•
Mirror integrated indicators	•	•	•	•	•
Automatic headlights with dusk sensor	_	_	•	•	•

37 38 SPECIFICATION

			5 DO	OR						
	1.4 i-VTEC SE Man/i-SHIFT	1.4 i-VTEC Si Man/i-SHIFT	1.8 i-VTEC SE Man/Auto	1.8 i-VTEC Si Man/Auto	1.8 i-VTEC ES Man/Auto	1.8 i-VTEC EX GT Man/Auto	2.2 i-CTDi SE Manual	2.2 i-CTDi Si Manual	2.2 i-CTDi ES Manual	2.2 i-CTDi EX GT Manual
Panoramic glass roof	_	_	_	_	•	•	_	_	•	•
High Intensity Discharge (HID) headlights	_	_	_	-	-	•	_	_	-	•
Front fog lights	0	•	0	•	•	•	0	•	•	•
Single chrome exhaust	•	•	_	_	-	_	_	_	_	_
Twin chrome exhaust	_	_	•	•	•	•	•	•	•	•
Rear windscreen integrated aerial	•	•	•	•	•	•	•	•	•	•
Mirror integrated indicators	•	•	•	•	•	•	•	•	•	•
Comfort and Convenience										
Auto dimming rear view mirror	_	-	-	-	-	•	-	_	-	•
Tilt and telescopic steering wheel adjustment	•	•	•	•	•	•	•	•	•	•
Leather multi-function steering wheel	_	•	•	•	•	•	•	•	•	•
Organ accelerator pedal	•	•	•	•	•	•	•	•	•	•
Rain sensing windscreen wipers	_	_	_	_	•	•	_	_	•	•
Automatic headlights with dusk sensor	_	_	_	_	•	•	_	_	•	•
Electric power assisted steering	•	•	•	•	•	•	•	•	•	•
Boot light	•	•	•	•	•	•	•	•	•	•
Ambient footwell lighting	_	_	_	_	-	•	_	_	_	•
Front and rear interior light	•	•	•	•	•	•	•	•	•	•
Front and rear ACC socket	•	•	•	•	•	•	•	•	•	•
Climate control air conditioning	•	•	•	•	-	_	•	•	_	_
Dual zone climate control (left:right independent)	_	_	-	-	•	•	-	-	•	•
Illuminated and refrigerated glovebox	•	•	•	•	•	•	•	•	•	•
Pollen filter	•	•	•	•	•	•	•	•	•	•
Driver and passenger vanity mirror illuminated with lid in sunshade	•	•	•	•	•	•	•	•	•	•
Aluminium foot rest	_	_	_	_	•	•	_	_	•	•
Drilled aluminium sports pedals	_	-	•	•	•	•	•	•	•	•
Adaptable boot storage with lid	•	•	•	•	•	•	•	•	•	•
Passenger seatback pocket	•	•	•	•	•	•	•	•	•	•
Front and rear electric windows	•	•	•	•	•	•	•	•	•	•
Front ashtray	•	•	•	•	•	•	•	•	•	•
Front cupholders	•	•	•	•	•	•	•	•	•	•
Front and rear bottle holders in door	•	•	•	•	•	•	•	•	•	•
Seating										
Driver's seat height adjustment (manual)	•	•	•	•	•	•	•	•	•	•
Front centre console armrest	•	•	•	•	•	•	•	•	•	•

standard o optional – not available

TYPE S								
	1.4 i-VTEC Type S Manual	1.4 i-VTEC Type S i-SHIFT	1.8 i-VTEC Type S GT Manual	1.8 i-VTEC Type S GT i-SHIFT	2.2 i-CTDi Type S GT Manual			
Comfort and Convenience								
Leather multi-function steering wheel	•	•	•	•	•			
Organ accelerator pedal	•	•	•	•	•			
Rain sensing windscreen wipers	_	_	•	•	•			
Tilt and telescopic steering wheel adjustment	•	•	•	•	•			
Electric power assisted steering	•	•	•	•	•			
Boot light	•	•	•	•	•			
Front and rear ACC socket	•	•	•	•	•			
Climate control air conditioning	•	•	_	_	_			
Dual zone climate control (left:right independent)	_	_	•	•	•			
Illuminated and refrigerated glovebox	•	•	•	•	•			
Pollen filter	•	•	•	•	•			
Driver and passenger vanity mirror illuminated with lid in sunshade	•	•	•	•	•			
Aluminium foot rest	•	•	•	•	•			
Drilled aluminium sports pedals	•	•	•	•	•			
Adaptable boot storage with lid	•	•	•	•	•			
Passenger seatback pocket	•	•	•	•	•			
Front electric windows	•	•	•	•	•			
Front ashtray	•	•	•	•	•			
Front cupholders	•	•	•	•	•			
Front and rear bottle holders	•	•	•	•	•			
Seating								
Driver's seat height adjustment	•	•	•	•	•			
Front centre console armrest	•	•	•	•	•			
Rear centre headrest and 3-point seatbelt	•	•	•	•	•			
60:40 split folding second row seats	•	•	•	•	•			
Alcantara fabric upholstery	•	•	•	•	•			
In Car Entertainment (ICE)								
Stereo CD tuner with RDS and MP3 compatibility	•	•	•	•	•			
Front and rear speakers	•	•	•	•	•			
Tweeters	-	_	•	•	•			
Steering wheel mounted audio controls	•	•	•	•	•			
Speed adjusting audio volume	•	•	•	•	•			

• standard o optional - not available

39 40 SPECIFICATION

5 DOOR										
	1.4 i-VTEC SE Man/i-SHIFT	1.4 i-VTEC Si Man/i-SHIFT	1.8 i-VTEC SE Man/Auto	1.8 i-VTEC Si Man/Auto	1.8 i-VTEC ES Man/Auto	1.8 i-VTEC EX GT Man/Auto	2.2 i-CTDi SE Manual	2.2 i-CTDi Si Manual	2.2 i-CTDi ES Manual	2.2 i-CTDi EX GT Manual
Front heated seats	_	_	_	_	_	•	-	-	-	•
Rear centre headrest and 3-point seatbelt	•	•	•	•	•	•	•	•	•	•
Rear seat central armrest	•	•	•	•	•	•	•	•	•	•
60:40 split folding second row seats	•	•	•	•	•	•	•	•	•	•
Leather upholstery	_	_	_	_	_	•	_	_	_	•
Half leather half cloth upholstery	_	•	_	•	_	-	-	•	-	_
In Car Entertainment (ICE)										
Stereo CD tuner with RDS and MP3 compatibility	•	•	•	•	•	•	•	•	•	•
Front and rear speakers	•	•	•	•	•	•	•	•	•	•
Tweeters	_	_	•	•	•	•	•	•	•	•
Steering wheel mounted audio controls	•	•	•	•	•	•	•	•	•	•
Speed adjusting audio volume	•	•	•	•	•	•	•	•	•	•
Auxiliary socket	•	•	•	•	•	•	•	•	•	•
USB port**	_	•	_	•	•	•	_	•	•	•
Voice recognition DVD Satellite Navigation with Traffic Message Channel (TMC) and integrated Bluetooth® Hands Free Telephone (HFT) system ^Δ	_	-	_	_	_	•	_	-	-	•

In addition to the specification listed above, these grades include the following feature;

5 DOOR										
	1.4 i-VTEC SE-T Man/i-SHIFT	1.4 i-VTEC Si-T Man/i-SHIFT	1.8 i-VTEC SE-T Man/Auto	1.8 i-VTEC Si-T Man/Auto	1.8 i-VTEC ES-T Man/Auto	1.8 i-VTEC EX GT Man/Auto	2.2 i-CTDi SE-T Manual	2.2 i-CTDi Si-T Manual	2.2 i-CTDi ES-T Manual	2.2 i-CTDi EX GT Manual
Solid State Drive (SSD) Integrated Satellite Navigation with Traffic Message Channel (TMC) and integrated Bluetooth® Hands Free Telephone (HFT) system ^A	•	•	•	•	•	-	•	•	•	-

^ΔFor a list of compatible phones, please refer to www.hondahandsfree.com









	1.4 i-VTEC Type S Manual	1.4 i-VTEC Type S i-SHIFT	1.8 i-VTEC Type S GT Manual	1.8 i-VTEC Type S GT i-SHIFT	2.2 i-CTDi Type S GT Manual
Auxiliary socket	•	•	•	•	•
USB port**	-	_	•	•	•
n addition to the specification listed above, these grades include the	ne following feature;				
		TYPE S			
	1.4:1///	1.4:1/750	10:1/150	1.0 : VTEC	2.2 : CTD:

TYPE S

TYPE S									
	1.4 i-VTEC Type S-T Manual	1.4 i-VTEC Type S-T i-SHIFT	1.8 i-VTEC Type S GT-T Manual	1.8 i-VTEC Type S GT-T i-SHIFT	2.2 i-CTDi Type S GT-T Manual				
Solid State Drive (SSD) Integrated Satellite Navigation with Traffic Message Channel (TMC) and integrated Bluetooth® Hands Free Telephone (HFT) system $\!\!\!^\Delta$	•	•	•	•	•				

standard o optional – not available

**Always use the recommended USB flash memory device. Some USB flash memory devices will not work in this audio unit.

These specification details do not apply to any particular product which is supplied or offered for sale. The manufacturer reserves the right to vary their specifications, including colours, with or without notice and at such times in such manner as they think fit. Major as well as minor changes may be involved. Every effort, however, is made to ensure the accuracy of the particulars contained in this brochure. This publication shall not constitute in any circumstances whatsoever an offer by the Company to any person. All sales are made by the Distributor or Dealer concerned subject to and with the benefit of the standard Conditions of Sale and Warranty given by the Distributor or Dealer, copies of which may be obtained from them on request. This publicity material applies to the UK only Trade Descriptions Act (1968). Whilst efforts are made to ensure specification accuracy, brochures are prepared and printed several months in advance of distribution and consequently cannot always immediately stifted the descriptions of a particular feature. Customers are always advised to discuss specification details with reflect either changes in specification or in some isolated cases the provision of a particular feature. Customers are always advised to discuss specification details with the supplying Honda Dealer, especially if your model selection is dependent upon one of the features advertised.







1785mm (2046mm including door mirrors)

ADVANCED COMPATIBILITY ENGINEERING (ACE) The Civic has been designed with an innovative frame structure engineered to reduce the concentrated frontal force on occupants in front end impacts. The Advanced Compatibility Engineering (ACE) design disperses and absorbs crash energy over a larger area, enhancing the preservation of the cabin space and improving safety for all occupants. Additionally, ACE also helps to reduce misalignment with vehicles of different sizes; the design of Civic's structure reduces impact forces acting upon other vehicles.

ANTI-LOCK BRAKING SYSTEM (ABS)

ABS prevents the wheels from locking when the brakes are applied in an emergency, reducing the possibility of a skid on wet, icy or loose surfaces, and enabling the driver to retain steering control.

CO₂ Carbon dioxide is one of the exhaust gases believed to be one of the causes of the Green House Effect. Therefore, the lower the CO₂ emissions, the better it is for the environment.

ELECTRIC POWER STEERING (EPS)

An electric motor assists steering instead of hydraulics. It runs off the battery, not engine, so helps to reduce emissions and fuel consumption.

ELECTRONIC BRAKE-FORCE

DISTRIBUTION (EBD) This works in tandem with ABS, analysing weight distribution around the car and automatically adjusting the braking force applied to front and rear wheels to help maintain directional stability.

FUEL CONSUMPTION The figures for the fuel consumption and CO₂ emissions are to give you an indication of the car's performance. Following legislation by the VCA (Vehicle Certification Agency), all car manufacturers generate these statistics through the same industry standard test. This allows comparison across all manufacturers and models. The tests use a standard version of the model and do not take into account optional levels of equipment, such as different sized wheels, tyres and other factors that can affect the economy of the model. The test is on a rolling road and there is no additional weight in the car other than the driver (no passengers or cargo) and it does not account for individual driving style, which can mean a difference to the figures achievable in the real world.

HILL START ASSIST (HSA) This system helps to prevent roll back whilst changing from brake to accelerator pedal on hills, holding the car steady for up to a second.

i-SHIFT Intelligent Shift is Honda's automated control of the car's clutch. Different to an automatic in that i-SHIFT does not have a torque converter, it has the same clutch as the 1.4 manual, but the gear changes are made automatically when in auto mode or manually using steering wheel mounted paddle shifts or the sequential shift lever.

VEHICLE STABILITY ASSIST (VSA)

VSA helps keep the Civic on course in adverse driving conditions by detecting and correcting potential understeer or oversteer. The system continually monitors vehicle speed, throttle position, individual wheel speeds, steering angle, lateral G-force and yaw rate to detect when oversteer or understeer is imminent. When necessary, VSA automatically reduces the engine's torque and uses the ABS system to apply brakes to each wheel, as needed, to help stabilise the vehicle. The response is so quick that the instability may be corrected before the driver even knows it's occurring.

i-VTEC The combination of VTEC and VTC for improved engine performance, fuel economy and emissions.

VTC (VARIABLE TIMING CONTROL)

Changes the timing angle of the intake side camshaft relative to the crankshaft as engine speed and load change. This way the cylinder filling with air/fuel mixture is optimised for improved torque and performance, with 90% of torque available at just 3,000 rpm.

VTEC (VARIABLE VALVE TIMING AND LIFT ELECTRONIC CONTROL) Varies the amount of valve lift and the duration of valve opening during the intake stroke of each engine cylinder. The effect is optimised combustion over changing engine speeds, with the result of reduced fuel consumption and emissions as well as increased engine performance.













