

1 Contents Introduction 2

CONTENTS.

| Page 1 | Contents |
|---------|---|
| Page 2 | The BMW 2 Series Active Tourer and Gran Tourer Introduction |
| Page 3 | Model Range – M Sport Highlights |
| Page 5 | Model Range – Luxury Highlights |
| Page 6 | Model Range – Sport Highlights |
| Page 7 | Model Range – SE Highlights |
| Page 8 | Model Range – 225xe Highlights |
| Page 9 | Pack Highlights |
| Page 11 | BMW ConnectedDrive |
| Page 13 | BMW 2 Series Active Tourer Technical Information |
| Page 14 | BMW 2 Series Active Tourer Pricing Information |
| Page 15 | BMW 2 Series Gran Tourer Technical Information |
| Page 16 | BMW 2 Series Gran Tourer Pricing Information |
| Page 17 | BMW EfficientDynamics / Paintwork / Upholstery |
| Page 19 | Packs |
| Page 21 | Interior Trims / Transmissions / Steering and Chassis / Seats |
| Page 23 | Safety and Technology |
| Page 25 | Exterior Equipment / Interior Equipment |

Steering Wheels / Audio and Communication

Page 29 Light Alloy Wheels 360° ELECTRIC Page 31

BMW Service Inclusive & Trackstar Page 32

Page 33 Code Glossary

Page 25

Page 27

Page 34 BMW ConnectedDrive Services

www.bmw.co.uk/2SeriesActiveTourer www.bmw.co.uk/2SeriesGranTourer



Personalise and buy your perfect BMW online. Find out more at www.bmw.co.uk/online-sales

THE BMW 2 SERIES ACTIVE TOURER AND GRAN TOURER.

The BMW 2 Series Active Tourer and Gran Tourer turn ordinary life into an exhilarating adventure. Lengthy trips are now an absolute pleasure – and with an additional third row of seating for up to seven people in the Gran Tourer, it achieves the perfect balance of function and style. Combining distinctive contours and dynamic lines, whilst expertly intertwining everyday practicality with driving pleasure – the BMW 2 Series Active Tourer and Gran Tourer.

With new optional paintwork and upholsteries, there's even more scope to personalise your BMW 2 Series Active and Gran Tourer to suit you. The distinctive exterior design has been refreshed with re-designed Kidney grille, front bumper and the optional BMW Icon Adaptive LED Headlights, all resulting in a stronger display of BMW genes and road presence.

Keep connected with the outside world and enhance the functionality of your Ultimate Driving Machine with the latest generation BMW Navigation System, BMW Online Services, Remote Services and Real Time Traffic Information which now come as standard on both models.

BMW EFFICIENT DYNAMICS.

EfficientDynamics is BMW's award-winning programme of technologies designed to reduce CO₂ emissions and improve fuel economy, without compromising on performance or driving dynamics. These technologies are standard on every new BMW and could lower your fuel and tax costs, as well as ensure a lower benefit in kind tax rating for company car drivers. You can find out more about the benefits of BMW EfficientDynamics, as well as compare your own vehicle against any BMW 2 Series model at www.bmw.co.uk/EfficientDynamics



Start-Stop



Brake Energy



ECO PRO







Optimum



Tyres with reduced rolling resistance









5 Model Range – Luxury Highlights Model Range – Sport Highlights 6

MODEL RANGE.

। · digitalradio ।।

Luxury Highlights In addition / replacement to SE models

- 17" light alloy Multi-spoke style 547 wheels
- 40:20:40 electrically split-folding rear seat with 60:40 manually sliding bench
- Contrast stitching on instrument panel
- Dakota leather upholstery with perforation and contrast stitching
- Door sill finishers with BMW designation, front
- Exterior trim, Chromeline

- Front air inlet with Chrome finisher
- Interior trim, Fineline Stream wood with Pearl Chrome finisher
- Kidney grille with 12 Chrome fronted vertical slats
- LED ambient lighting in door trim
- Rear bumper with Chrome finisher
- Remote control including integrated key, with Silver highlight

Sport Highlights In addition / replacement to SE models

- 17" light alloy Double-spoke style 549 wheels
- 40:20:40 electrically split-folding rear seat with 60:40 manually sliding bench
- Cloth / Sensatec upholstery
- Contrast stitching on instrument panel
- Door sill finishers with BMW designation, front
- Front air inlet with High-gloss Black finisher
- Interior trim, High-gloss Black with Pearl Chrome finisher Sport seats, driver and front passenger
- Kidney grille with ten extra-wide High-gloss Black fronted vertical slats

- LED ambient lighting in door trim
- Rear bumper with High-gloss Black finisher
- Remote control including integrated key, with Silver finisher
- Sport automatic transmission, eight-speed (220d / 220d xDrive)
- Sport Dual-clutch automatic transmission (220i)





| 2 Series Active Tourer | RRP from £26,670 inc. VAT | + £2,180 over SE |
|------------------------|---------------------------|------------------|
| 2 Series Gran Tourer | RRP from £28,355 inc. VAT | + £2,000 over SE |

| 2 Series Active Tourer | RRP from £25,920 inc. VAT | + £1,430 over SE |
|------------------------|---------------------------|------------------|
| 2 Series Gran Tourer | RRP from £27,605 inc. VAT | + £1,250 over SE |

MODEL RANGE.

SE Highlights

- 16" light alloy V-spoke style 471 wheels
- 17" light alloy V-spoke style 479 wheels (218d SE Gran Tourer only)
- Access to BMW Connected+ for 12 months from vehicle production (subscription required)
- Automatic air conditioning, with two-zone control
- Automatic tailgate
- Bluetooth hands-free facility with USB audio interface and Bluetooth audio streaming
- BMW ConnectedDrive Services, comprising:
- BMW Emergency Call
- BMW Online Services
- BMW TeleServices
- Real Time Traffic Information (RTTI)
- Remote Services
- BMW Navigation System (BMW Operating System 6.0)
- BMW Professional radio with single CD player (with MP3 playback capability)
- Cruise control with braking function
- DAB tuner
- Door sill finishers with BMW designation, front
- Drive Performance Control with ECO PRO, Comfort and Sport modes
- Exhaust tailpipe finisher, Chrome single, round, left

- Exhaust tailpipe finisher, Chrome twin round, left and right split (220i / 218d / 220d / 220d xDrive Gran Tourer)
- Extended lighting (Gran Tourer models only)
- Extended storage
- Grid cloth upholstery
- Heated exterior mirrors and windscreen washer jets (excludes 225xe)
- Interior trim, Oxide Silver
- Kidney grille, Chrome with Black vertical slats
- LED foglights, front (excludes 225xe)
- Park Distance Control (PDC), rear
- Rain sensor, with automatic headlight activation
- Rear-view mirror, automatically dimming
- Roof rails, Black (Gran Tourer models only)
- Six-speed manual transmission
- Sport automatic transmission, eight-speed (220d / 220d xDrive Active Tourer)
- Sport multi-function leather steering wheel, with speed limiting function
- Third row seating (Gran Tourer models only)
- xDrive all-wheel drive (220d xDrive)



| 2 Series Active Tourer | RRP from £24,490 inc. VAT |
|------------------------|---------------------------|
| 2 Series Gran Tourer | RRP from £26,355 inc. VAT |

THE BMW 225xe ACTIVE TOURER.

The BMW 225xe Active Tourer offers the innovation and practicality of the other models in the range but has the added benefit of using BMW eDrive technology, combining advanced technology with maximum driving pleasure. This allows speeds of up to 78mph and distances of up to 25 miles on electric power alone. Using a dual electric and petrol drivetrain, the BMW 225xe Active Tourer achieves low CO₂ emissions of just 57g/km, and a combined fuel consumption of between 88.3-100.9mpg.

225xe Active Tourer Highlights In addition / replacement to 218i models

- 2.4kW AC charging with 5m charge cable
- Automatic transmission, six-speed
- BMW i badges on front wings (M Sport models receive M Sport badging)
- Exhaust tailpipe, Chrome single, round, left
- Illuminated charging socket with visual display of charge status
- Manual 40:20:40 split-folding rear seat (with removal of







TECH PACK.

A tailored combination of advanced technologies that provide superior convenience and practicality.

- The latest generation of BMW Navigation Plus with iDrive 6 software makes each journey a true BMW experience
- Enhanced Bluetooth with wireless charging offers a comprehensive telephony package with Bluetooth connectivity and the technical capacity for a WiFi hotspot
- BMW Head-up Display projects all relevant driving information into the driver's field of vision

See page 19



DRIVER PACK.

- Park Assist makes parking the vehicle easier for fully automatic parking
- Park Distance Control (PDC), front and rear, makes manoeuvring into spaces much easier
- Driving Assistant draws your attention to an unintentional lane change or possible collision and even brakes automatically in the event of an emergency

See page 19



For more information, go to www.bmw.co.uk/technologyhub

VISION PACK.

Vision Pack is tailored to assist with greater accuracy and comfort when manoeuvring the vehicle.

- The Reversing Assist camera shows the area behind the vehicle on the Control Display
- The exterior driver-side mirror features an automatic antidazzle function to protect the driver from glare. This also includes an automatically dimming rear-view mirror and electric folding exterior mirrors
- The LED headlights feature automatic light range regulation, increased visibility at night and in bad weather ensuring that the road ahead is illuminated for your journey

See page 19



COMFORT PACK.

- Steering wheel heating quickly warms up the rim of the steering wheel at the push of a button, especially useful in winter
- The electrical seat adjustment is easy to use and the memory function allows you to save your preferred settings for the seat and exterior mirrors
- The lumbar support for the driver and front passenger seats can be adjusted both vertically and laterally, allowing for an optimised seating position

See page 19

11 BMW ConnectedDrive BMW ConnectedDrive

The BMW Connected App.

Your personal mobility assistant.





The BMW Connected App learns your mobility routines, reads your calendar and knows when you need to leave, providing you with a personal experience that is integrated into your everyday life. The App allows you to fully unleash the capabilities of BMW's innovative technologies intuitively through your smartphone.

Learned destinations

BMW Connected learns your most frequently travelled routes and provides them as 'learned destinations' for future suggestions. If destinations are repeatedly visited, they are automatically listed at the usual time.



○ Amazon Echo

BMW Connected Skill now available for the Amazon Echo. Lock your BMW by simply asking, check the status of your car or when to leave for your next meeting without lifting a finger.





• Remote Services enables customers to use a smartphone to locate where their BMW is parked, to lock and unlock the car remotely and much more.^{1,2,3}

Estimated time of arrival

Never be late again with detailed updates of your regular routes and alternative options so you can manage your journey and avoid delays.





Door to door guidance
 Get detailed walking

directions from your parking spot to your destination.

A map with a location pin also shows where you last parked once you're ready to head back to your car.

○ Time to leave

A notification on your Apple iPhone®, compatible Android phone, your Apple Watch® or Samsung Gear S3® watch will recommend a time to leave in order to arrive on time.



For more information, go to www.bmw.co.uk/getconnected

BMW ConnectedDrive.

In touch with your world.

The BMW ConnectedDrive Services & Apps are on hand to make sure you have more time for the important things in life. Various innovations by BMW make things more convenient for you every day – whenever you want.



• Real Time Traffic Information (RTTI) collects current traffic information about motorways, main and country roads and the most important urban routes. It relays information about delays and dangers almost instantly and suggests the best alternative routes.^{1,4}

O Concierge Services connects the driver to a BMW Call Centre agent who acts as their personal assistant at the touch of a button. The agent can locate a particular restaurant, for example, and send the address directly to the BMW's navigation system.^{1,4}



BMW Emergency Call

automatically establishes a voice connection with the local emergency services without the use of a mobile phone. It transmits information about the vehicle's current location and can be triggered manually in case other road users require help.²

• BMW TeleServices transmits vehicle service data to BMW and supports the planning and processing of servicing appointments. In the event of a breakdown, help can be requesed from a BMW Centre allowing some malfunctions to be resolved remotely.²





• BMW Online Services forms the basis for using the BMW ConnectedDrive functions. In addition, selected smartphone apps can be used in the vehicle and the BMW ConnectedDrive Store can be accessed.^{1,4}

○ BMW Connected+

provides a more extensive level of integration of the BMW Connected App in your BMW. You can enjoy seamless connectivity between all BMW Connected touchpoints and your BMW and thus benefit from the personalised services supported by the BMW Open Mobility Cloud.⁵



Key

• = Standard o = Optional 1 = Requires a free BMW ConnectedDrive account. 2 = Available and active for the lifetime of the vehicle. 3 = GPS Tracking in iDrive Settings menu must be activated. Not all features are available on all models. Please consult your local BMW Retailer for full details. 4 = Active for 3 years, renewable thereafter. 5 = Active for 1 year, renewable thereafter.

Pricing Information 14 **13** Technical Information

THE BMW 2 SERIES ACTIVE TOURER.

TECHNICAL INFORMATION.

| Model | Power output (hp) | 0-62mph (secs) | Fuel consumption – combined (mpg / I/100km)* | CO ₂ emissions – combined (g/km)* |
|-----------------------|----------------------|-------------------|---|--|
| PETROL | | | | |
| 218i SE | 140 | 9.3 (9.3) | 44.1-40.9 (42.2-39.8) / 6.4-6.9 (6.7-7.1) | 132 (132) |
| 218i Sport | 140 | 9.3 (9.3) | 42.8-40.9 (40.9-39.8) / 6.6-6.9 (6.9-7.1) | 132 (132) |
| 218i Luxury | 140 | 9.3 (9.3) | 42.8-40.9 (40.9-39.8) / 6.6-6.9 (6.9-7.1) | 132 (132) |
| 218i M Sport | 140 | 9.3 (9.3) | 42.2-40.9 (40.9-39.8) / 6.7-6.9 (6.9-7.1) | 132 (132) |
| 220i SE | 192 | (7.4) | (38.7-37.2) / (7.3-7.6) | (133) |
| 220i Sport | 192 | (7.4) | (38.2-37.2) / (7.4-7.6) | (133) |
| 220i Luxury | 192 | (7.4) | (38.2-37.2) / (7.4-7.6) | (133) |
| 220i M Sport | 192 | (7.4) | (38.2-37.2) / (7.4-7.6) | (133) |
| 225xe Sport | 224^ | (6.7) | (100.9-88.3) / (2.8-3.2) | (57) |
| 225xe Luxury | 224^ | (6.7) | (100.9-88.3) / (2.8-3.2) | (57) |
| 225xe M Sport | 224^ | (6.7) | (91.1-88.3) / (3.1-3.2) | (57) |
| 225xe Sport Premium | 224^ | (6.7) | (100.9-88.3) / (2.8-3.2) | (57) |
| 225xe M Sport Premium | 224^ | (6.7) | (91.1-88.3) / (3.1-3.2) | (57) |
| DIESEL | | | | |
| 216d SE | 116 | 11.1 (11.1) | 58.9-55.4 (57.6-55.4) / 4.8-5.1 (4.9-5.1) | 112 (113) |
| 216d Sport | 116 | 11.1 (11.1) | 57.6-55.4 (56.5-55.4) / 4.9-5.1 (5.0-5.1) | 112 (113) |
| 216d Luxury | 116 | 11.1 (11.1) | 57.6-55.4 (56.5-55.4) / 4.9-5.1 (5.0-5.1) | 112 (113) |
| 216d M Sport | 116 | 11.1 (11.1) | 57.6-55.4 (56.5-55.4) / 4.9-5.1 (5.0-5.1) | 112 (113) |
| 218d SE | 150 | 9.0 (9.1) | 55.4-52.3 (53.3-49.6) / 5.1-5.4 (5.3-5.7) | 119 (119) |
| 218d Sport | 150 | 9.0 (9.1) | 54.3-52.3 (51.4-49.6) / 5.2-5.4 (5.5-5.7) | 119 (119) |
| 218d Luxury | 150 | 9.0 (9.1) | 54.3-52.3 (51.4-49.6) / 5.2-5.4 (5.5-5.7) | 119 (119) |
| 218d M Sport | 150 | 9.0 (9.1) | 53.3-52.3 (51.4-49.6) / 5.3-5.4 (5.5-5.7) | 119 (119) |
| 220d SE | 190 | (7.6) | (53.3-50.4) / (5.3-5.6) | (117) |
| 220d Sport | 190 | (7.6) | (52.3-50.4) / (5.4-5.6) | (117) |
| 220d Luxury | 190 | (7.6) | (52.3-50.4) / (5.4-5.6) | (117) |
| 220d M Sport | 190 | (7.6) | (51.4-50.4) / (5.5-5.6) | (117) |
| 220d xDrive SE | 190 | (7.5) | (51.4-47.9) / (5.5-5.9) | (124) |
| 220d xDrive Sport | 190 | (7.5) | (49.6-47.9) / (5.7-5.9) | (124) |
| 220d xDrive Luxury | 190 | (7.5) | (49.6-47.9) / (5.7-5.9) | (124) |
| 220d xDrive M Sport | 190 | (7.5) | (49.6-47.9) / (5.7-5.9) | (124) |

Prices and specifications

BMW (UK) Limited reserves the right to alter prices and specifications without notice. BMW (UK) Limited has made every effort to ensure the accuracy of information but does not accept liability for any errors or omissions.

Key
- = Not available * = These figures are for comparison purposes and may not reflect real life driving results which depend on a number of factors including the starting charge of the battery, accessories fitted (post registration), variations in weather, driving styles and vehicle load. For plug-in hybrid vehicles they were obtained using a combination of battery power and fuel, for battery electric vehicles after the battery had been fully charged. Plug-in hybrid and battery electric vehicles require mains electricity for charging. The fuel consumption, CO₂ and electric range figures were determined according to a new test (WLTP). The CO₂ figures were translated back to the outgoing test (NEDC) and will be used to calculate vehicles tax on first registration. Only compare fuel consumption, CO₂ and electric range figures with other cars tested to the same technical procedure. ^ = Combined power from Petrol and Electric engines Figures in () apply to cars with automatic transmission.

PRICING INFORMATION.

| Model | Basic price (excluding VAT) | VAT 20% | RRP (including VAT) | On the road price | P11d value | | BIK tax rate (2019 / 2020) ¹ | VED band ¹ | Insurance group |
|-----------------------|-----------------------------------|------------|---------------------------|-------------------|------------|-----------|--|-----------------------|--------------------|
| PETROL | | | | | Manual | Automatic | | | |
| 218i SE | £20,408.33 | £4,081.67 | £24,490 | £25,485 | £25,220 | £26,570 | 30% (30%) | H (H) | 14 |
| 218i Sport | £21,600.00 | £4,320.00 | £25,920 | £26,915 | £26,650 | £28,000 | 30% (30%) | H (H) | 14 |
| 218i Luxury | £22,225.00 | £4,445.00 | £26,670 | £27,665 | £27,400 | £28,750 | 30% (30%) | H (H) | 14 |
| 218i M Sport | £23,058.33 | £4,611.67 | £27,670 | £28,665 | £28,400 | £29,750 | 30% (30%) | H (H) | 15 |
| 220i SE | £23,304.17 | £4,660.83 | £27,965 | £28,960 | - | £28,695 | (30%) | (H) | 20 |
| 220i Sport | £24,495.83 | £4,899.17 | £29,395 | £30,390 | - | £30,125 | (30%) | (H) | 21 |
| 220i Luxury | £25,120.83 | £5,024.17 | £30,145 | £31,140 | - | £30,875 | (30%) | (H) | 21 |
| 220i M Sport | £25,954.17 | £5,190.83 | £31,145 | £32,140 | - | £31,875 | (30%) | (H) | 21 |
| 225xe Sport | £28,662.50 | £5,732.50 | £34,395 | £35,195 | - | £35,125 | (19%) | (C) | 22 |
| 225xe Luxury | £29,287.50 | £5,857.50 | £35,145 | £35,945 | - | £35,875 | (19%) | (C) | 22 |
| 225xe M Sport | £30,120.83 | £6,024.17 | £36,145 | £36,945 | - | £36,875 | (19%) | (C) | 23 |
| 225xe Sport Premium | £29,079.17 | £5,815.83 | £34,895 | £35,695 | - | £35,625 | (19%) | (C) | 23 |
| 225xe M Sport Premium | £30,537.50 | £6,107.50 | £36,645 | £37,445 | - | £37,375 | (19%) | (C) | 23 |
| DIESEL | | | | | | | | | |
| 216d SE | £21,195.83 | £4,239.17 | £25,435 | £26,430 | £26,165 | £27,515 | 30% (30%) | G (G) | 11 |
| 216d Sport | £22,387.50 | £4,477.50 | £26,865 | £27,860 | £27,595 | £28,945 | 30% (30%) | G (G) | 12 |
| 216d Luxury | £23,012.50 | £4,602.50 | £27,615 | £28,610 | £28,345 | £29,695 | 30% (30%) | G (G) | 12 |
| 216d M Sport | £23,845.83 | £4,769.17 | £28,615 | £29,610 | £29,345 | £30,695 | 30% (30%) | G (G) | 12 |
| 218d SE | £22,225.00 | £4,445.00 | £26,670 | £27,665 | £27,400 | £29,000 | 31% (31%) | G (G) | 15 |
| 218d Sport | £23,416.67 | £4,683.33 | £28,100 | £29,095 | £28,830 | £30,430 | 31% (31%) | G (G) | 16 |
| 218d Luxury | £24,041.67 | £4,808.33 | £28,850 | £29,845 | £29,580 | £31,180 | 31% (31%) | G (G) | 16 |
| 218d M Sport | £24,875.00 | £4,975.00 | £29,850 | £30,845 | £30,580 | £32,180 | 31% (31%) | G (G) | 16 |
| 220d SE | £24,958.33 | £4,991.67 | £29,950 | £30,945 | - | £30,680 | (31%) | G (G) | 21 |
| 220d Sport | £26,150.00 | £5,230.00 | £31,380 | £32,375 | - | £32,110 | (31%) | G (G) | 21 |
| 220d Luxury | £26,775.00 | £5,355.00 | £32,130 | £33,125 | - | £32,860 | (31%) | G (G) | 21 |
| 220d M Sport | £27,608.33 | £5,521.67 | £33,130 | £34,125 | - | £33,860 | (31%) | G (G) | 22 |
| 220d xDrive SE | £26,208.33 | £5,241.67 | £31,450 | £32,445 | - | £32,180 | (32%) | (G) | 21 |
| 220d xDrive Sport | £27,400.00 | £5,480.00 | £32,880 | £33,875 | - | £33,610 | (32%) | (G) | 21 |
| 220d xDrive Luxury | £28,025.00 | £5,605.00 | £33,630 | £34,625 | - | £34,360 | (32%) | (G) | 22 |
| 220d xDrive M Sport | £28,858.33 | £5,771.67 | £34,630 | £35,625 | - | £35,360 | (32%) | (G) | 22 |

VED rates

Annual VED (second year onwards) is \$450 for cars costing over $$40,\!000$ and is payable for five years.

VED rates for cars are determined by their CO₂ emissions figure. First year VED applies to the first year of ownership. Annual VED rates apply thereafter. The BMW 2 Series Active Tourer models fall into one of the categories listed below:

| CO ₂ emissions (g/km) | Band C 101-110 | Band G 111-130 | Band H 131-150 |
|-------------------------------------|-------------------|-------------------|-------------------|
| First year VED (petrol) | - | - | £210 |
| First year VED (alternative) | £15 | - | - |
| First year VED (diesel) | - | £210 | - |
| Annual VED (second year onwards) | £140 | £140 | £140 |

On the road price

The recommended on the road price includes: Delivery and BMW Emergency Service Number plates Vehicle first registration fee First year Vehicle Excise Duty

£25 £55 See left

Key

1 = BIK tax rate and VED band dependent on chosen optional equipment. Figures in () apply to cars with automatic transmission. Insurance group figures refer to 50 Group Rating System.

Pricing Information 16 15 Technical Information

THE BMW 2 SERIES GRAN TOURER.

TECHNICAL INFORMATION.

| Model | Power output (hp) | 0-62mph (secs) | Fuel consumption – combined (mpg / l/100km)* | CO ₂ emissions – combined (g/km)* |
|---------------------|-------------------|-------------------|---|--|
| PETROL | | | | |
| 218i SE | 140 | 9.5 (9.8) | 40.9-38.7 (39.8-38.2) / 6.9-7.3 (7.1-7.4) | 137 (137) |
| 218i Sport | 140 | 9.5 (9.8) | 40.4-38.7 (39.2-38.2) / 7.0-7.3 (7.2-7.4) | 137 (137) |
| 218i Luxury | 140 | 9.5 (9.8) | 40.4-38.7 (39.2-38.2) / 7.0-7.3 (7.2-7.4) | 137 (137) |
| 218i M Sport | 140 | 9.5 (9.8) | 39.8-38.7 (38.7-38.2) / 7.1-7.3 (7.3-7.4) | 137 (137) |
| 220i Sport | 192 | (7.8) | (36.2-35.3) / (7.8-8.0) | (139) |
| 220i Luxury | 192 | (7.8) | (36.2-35.3) / (7.8-8.0) | (139) |
| 220i M Sport | 192 | (7.8) | (36.2-35.3) / (7.8-8.0) | (139) |
| DIESEL | | | | |
| 216d SE | 116 | 11.8 (11.8) | 55.4-53.3 (55.4-53.3) / 5.1-5.3 (5.1-5.3) | 116 (117) |
| 216d Sport | 116 | 11.8 (11.8) | 54.3-53.3 (54.3-53.3) / 5.2-5.3 (5.2-5.3) | 116 (117) |
| 216d Luxury | 116 | 11.8 (11.8) | 54.3-53.3 (54.3-53.3) / 5.2-5.3 (5.2-5.3) | 116 (117) |
| 216d M Sport | 116 | 11.8 (11.8) | 54.3-53.3 (54.3-53.3) / 5.2-5.3 (5.2-5.3) | 116 (117) |
| 218d SE | 150 | 9.6 (9.6) | 51.4-49.6 (49.6-47.9) / 5.5-5.7 (5.7-5.9) | 121 (125) |
| 218d Sport | 150 | 9.6 (9.6) | 51.4-49.6 (49.6-47.9) / 5.5-5.7 (5.7-5.9) | 121 (125) |
| 218d Luxury | 150 | 9.6 (9.6) | 51.4-49.6 (49.6-47.9) / 5.5-5.7 (5.7-5.9) | 121 (125) |
| 218d M Sport | 150 | 9.6 (9.6) | 51.4-49.6 (48.7-47.9) / 5.5-5.7 (5.8-5.9) | 121 (125) |
| 220d Sport | 190 | (8.2) | (49.6-47.9) / (5.7-5.9) | (122) |
| 220d Luxury | 190 | (8.2) | (49.6-47.9) / (5.7-5.9) | (122) |
| 220d M Sport | 190 | (8.2) | (48.7-47.9) / (5.8-5.9) | (122) |
| 220d xDrive Sport | 190 | (8.0) | (47.1-45.6) / (6.0-6.2) | (129) |
| 220d xDrive Luxury | 190 | (8.0) | (47.1-45.6) / (6.0-6.2) | (129) |
| 220d xDrive M Sport | 190 | (8.0) | (46.3-45.6) / (6.1-6.2) | (129) |

Prices and specifications

BMW (UK) Limited reserves the right to alter prices and specifications without notice. BMW (UK) Limited has made every effort to ensure the accuracy of information but does not accept liability for any errors or omissions.

Key
- = Not available * = Figures are for comparison purposes and may not reflect real life driving results which depend on a number of factors including the accessories fitted (post registration), variations in weather, driving styles and vehicle load. All figures were determined according to a new test (WLTP). The CO₂ figures were translated back to the outgoing test (NEDC) and will be used to calculate vehicle tax on first registration. Only compare fuel consumption and CO₂ figures with other cars tested to the same technical procedure. Figures in () apply to cars with automatic transmission.

PRICING INFORMATION.

| Model | Basic price (excluding VAT) | VAT 20% | RRP (including VAT) | On the road price | P11d value | | BIK tax rate (2019 / 2020) ¹ | VED band ¹ | Insurance group |
|---------------------|-----------------------------------|------------|---------------------------|-------------------|------------|-----------|--|-----------------------|--------------------|
| PETROL | | | | | Manual | Automatic | | | |
| 218i SE | £21,962.50 | £4,392.50 | £26,355 | £27,350 | £27,085 | £28,435 | 31% (31%) | H (H) | 15 |
| 218i Sport | £23,004.17 | £4,600.83 | £27,605 | £28,600 | £28,335 | £29,685 | 31% (31%) | H (H) | 15 |
| 218i Luxury | £23,629.17 | £4,725.83 | £28,355 | £29,350 | £29,085 | £30,435 | 31% (31%) | H (H) | 15 |
| 218i M Sport | £24,462.50 | £4,892.50 | £29,355 | £30,350 | £30,085 | £31,435 | 31% (31%) | H (H) | 15 |
| 220i Sport | £25,900.00 | £5,180.00 | £31,080 | £32,075 | - | £31,810 | (31%) | (H) | 21 |
| 220i Luxury | £26,525.00 | £5,305.00 | £31,830 | £32,825 | - | £32,560 | (31%) | (H) | 21 |
| 220i M Sport | £27,358.33 | £5,471.67 | £32,830 | £33,825 | - | £33,560 | (31%) | (H) | 21 |
| DIESEL | | | | | | | | | |
| 216d SE | £22,750.00 | £4,550.00 | £27,300 | £28,295 | £28,030 | £29,380 | 31% (31%) | G (G) | 11 |
| 216d Sport | £23,791.67 | £4,758.33 | £28,550 | £29,545 | £29,280 | £30,630 | 31% (31%) | G (G) | 11 |
| 216d Luxury | £24,416.67 | £4,883.33 | £29,300 | £30,295 | £30,030 | £31,380 | 31% (31%) | G (G) | 11 |
| 216d M Sport | £25,250.00 | £5,050.00 | £30,300 | £31,295 | £31,030 | £32,380 | 31% (31%) | G (G) | 12 |
| 218d SE | £23,966.67 | £4,793.33 | £28,760 | £29,755 | £29,490 | £31,090 | 32% (33%) | G (G) | 16 |
| 218d Sport | £24,820.83 | £4,964.17 | £29,785 | £30,780 | £30,515 | £32,115 | 32% (33%) | G (G) | 17 |
| 218d Luxury | £25,445.83 | £5,089.17 | £30,535 | £31,530 | £31,265 | £32,865 | 32% (33%) | G (G) | 17 |
| 218d M Sport | £26,279.17 | £5,255.83 | £31,535 | £32,530 | £32,265 | £33,865 | 32% (33%) | G (G) | 17 |
| 220d Sport | £27,554.17 | £5,510.83 | £33,065 | £34,060 | - | £33,795 | (32%) | (G) | 20 |
| 220d Luxury | £28,179.17 | £5,635.83 | £33,815 | £34,810 | - | £34,545 | (32%) | (G) | 21 |
| 220d M Sport | £29,012.50 | £5,802.50 | £34,815 | £35,810 | - | £35,545 | (32%) | (G) | 21 |
| 220d xDrive Sport | £28,804.17 | £5,760.83 | £34,565 | £35,560 | - | £35,295 | (33%) | (G) | 21 |
| 220d xDrive Luxury | £29,429.17 | £5,885.83 | £35,315 | £36,310 | - | £36,045 | (33%) | (G) | 22 |
| 220d xDrive M Sport | £30,262.50 | £6,052.50 | £36,315 | £37,310 | - | £37,045 | (33%) | (G) | 22 |

VED rates

Annual VED (second year onwards) is £450 for cars costing over £40,000 and is payable for five years. VED rates for cars are determined by their CO₂ emissions figure.

First year VED applies to the first year of ownership. Annual VED rates apply thereafter. The BMW 2 Series Gran Tourer models fall into one of the categories listed below:

| CO ₂ emissions (g/km) | Band G 111-130 | Band H 131-150 |
|----------------------------------|-------------------|-------------------|
| First year VED (petrol) | - | £210 |
| First year VED (diesel) | £210 | - |
| Annual VED (second year onwards) | £140 | £140 |

On the road price

The recommended on the road price includes: Delivery and BMW Emergency Service Vehicle first registration fee First year Vehicle Excise Duty

£55

See left

Key

1 = BIK tax rate and VED band dependent on chosen optional equipment. Figures in () apply to cars with automatic transmission. Insurance group figures refer to 50 Group Rating System.

17 BMW EfficientDynamics / Paintwork / Upholstery BMW EfficientDynamics / Paintwork / Upholstery 18

STANDARD AND OPTIONAL EQUIPMENT.



BMW EFFICIENT DYNAMICS

| Auto Start-Stop | • | • | • | • | • | • | • | • | • | • | • | • | • |
|--------------------------------------|---|---|---|---|---|---|---|---|---|---|---|---|---|
| Brake Energy Regeneration | • | • | • | • | • | • | • | • | • | • | • | • | • |
| ECO PRO mode | • | • | • | • | • | • | • | • | • | • | • | • | • |
| Electric Power Steering (EPS) | • | • | • | • | • | • | • | • | • | • | • | • | • |
| Lightweight Engineering | • | • | • | • | • | • | • | • | • | • | • | • | • |
| Optimum Shift Indicator ¹ | • | • | • | • | • | • | • | • | • | • | • | • | • |
| Reduced Rolling Resistance Tyres | • | • | • | • | • | • | • | • | • | • | • | • | • |

Certain BMW EfficientDynamics features may be excluded depending on the optional equipment chosen. Your BMW Retailer will be pleased to provide you with more information.

PAINTWORK

| Non-metallic paintwork Available in Alpine White or Jet Black ² | uni | • | • | • | • | • | • | • | • | • | • | • | • | • |
|---|-----|---|---|---|---|---|---|---|---|---|---|---|---|---|
| Metallic paintwork | met | 0 | 0 | 0 | 0 | 0 | 0 | 0 | 0 | 0 | 0 | 0 | 0 | 0 |
| Available in Black Sapphire, Estoril Blue ³ , | | | | | | | | | | | | | | |
| Flamenco Red Xirallic2, Glacier Silver, Imperial Blue Xirallic2, | | | | | | | | | | | | | | |
| Jucaro Beige ² , Mediterranean Blue ² , Mineral Grey, | | | | | | | | | | | | | | |
| Mineral White, Sparkling Brown ² or Sunset Orange ² | | | | | | | | | | | | | | |

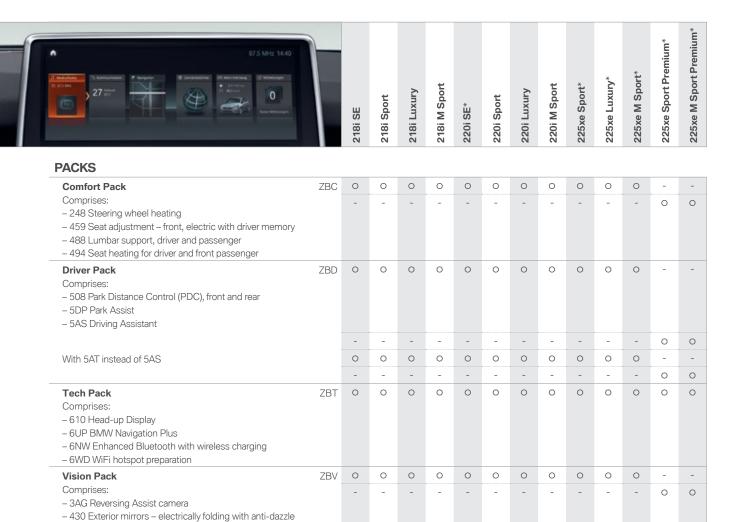
| Mineral White, Sparkling Brown ² or Sunset Orange ² | | | | | | | | | | | | | | |
|--|----|---|---|---|---|---|---|---|---|---|---|---|---|---|
| UPHOLSTERY | | | | | | | | | | | | | | |
| Grid cloth Available in Anthracite Not with 481 | EG | • | - | - | - | • | - | - | - | - | - | - | - | - |
| Cloth / Sensatec Available in Anthracite with Grey highlight or Anthracite with Orange highlight | KF | - | • | - | - | - | • | - | - | • | - | - | • | - |
| Sensatec Available in Black | KC | 0 | 0 | - | - | 0 | 0 | - | - | 0 | - | - | 0 | - |
| Dakota leather | | | | | | | | | | | | | | |
| - SE models Available in Black | LC | 0 | - | - | - | 0 | - | - | - | - | - | - | - | - |
| Sport models Available in Black with Grey stitching, Mocha Brown with Chestnut stitching or Oyster with Grey highlight and stitching | PD | - | 0 | - | - | - | 0 | - | - | 0 | - | - | 0 | - |
| - Luxury models Available in Black with Grey stitching, Mocha Brown with Chestnut stitching or Oyster with Grey highlight and stitching | PD | - | - | • | - | - | - | • | - | - | • | - | - | - |
| M Sport models Available in Black with Blue stitching, Black with Grey stitching, Mocha Brown with Chestnut stitching or Oyster with Grey highlight and stitching | PD | - | - | - | • | - | - | - | • | + | - | • | - | • |

| Price | 220d xDrive M Sport | 220d xDrive Luxury | 220d xDrive Sport | 220d xDrive SE* | 220d M Sport | 220d Luxury | 220d Sport | 220d SE* | 218d M Sport | 218d Luxury | 218d Sport | 218d SE | 216d M Sport | 216d Luxury | 216d Sport | 216d SE |
|--------|---------------------|--------------------|-------------------|-----------------|--------------|-------------|------------|----------|--------------|-------------|------------|---------|--------------|-------------|------------|---------|
| Std | • | • | • | • | • | • | • | • | • | • | • | • | • | • | • | • |
| Std | • | • | • | • | • | • | • | • | • | • | • | • | • | • | • | • |
| Std | • | • | • | • | • | • | • | • | • | • | • | • | • | • | • | • |
| Std | • | • | • | • | • | • | • | • | • | • | • | • | • | • | • | • |
| Std | • | • | • | • | • | • | • | • | • | • | • | • | • | • | • | • |
| Std | • | • | • | • | • | • | • | • | • | • | • | • | • | • | • | • |
| Std | • | • | • | • | • | • | • | • | • | • | • | • | • | • | • | • |
| Std | • | • | • | • | • | • | • | • | • | • | • | • | • | • | • | • |
| £560 | 0 | 0 | 0 | 0 | 0 | 0 | 0 | 0 | 0 | 0 | 0 | 0 | 0 | 0 | 0 | 0 |
| Std | - | - | - | • | - | - | - | • | - | - | - | • | - | - | - | • |
| Std | - | - | • | - | - | - | • | - | - | - | • | - | - | - | • | - |
| £300 | - | - | 0 | 0 | - | - | 0 | 0 | - | - | 0 | 0 | - | - | 0 | 0 |
| | | | | | | | | | | | | | | | | |
| £1,150 | - | - | - | 0 | - | - | - | 0 | - | - | - | 0 | - | - | - | 0 |
| £1,150 | - | - | 0 | - | - | - | 0 | - | - | - | 0 | - | - | - | 0 | - |
| Std | - | • | - | - | - | • | - | - | - | • | - | - | - | • | - | - |
| Std | • | - | - | - | • | - | - | - | • | - | - | - | • | - | - | - |

Key■ Standard O = Optional -= Not available Not with = these options are not available for ordering together. * = BMW Active Tourer models only.

1 = In conjunction with automatic transmission indicator active when in manual mode. 2 = SE, Sport and Luxury models only. 3 = M Sport models only.

19 Packs Packs 20



| Price | 220d xDrive M Sport | 220d xDrive Luxury | 220d xDrive Sport | 220d xDrive SE* | 220d M Sport | 220d Luxury | 220d Sport | 220d SE* | 218d M Sport | 218d Luxury | 218d Sport | 218d SE | 216d M Sport | 216d Luxury | 216d Sport | 216d SE | |
|--------|---------------------|--------------------|-------------------|-----------------|--------------|-------------|------------|----------|--------------|-------------|------------|---------|--------------|-------------|------------|---------|--|
| File | N | N | N | CA | N | N | N | N | N | CA | N | CA | N | N | N | N | |
| | | | | | | | | | | | | | | | | | |
| £1,040 | 0 | 0 | 0 | 0 | 0 | 0 | 0 | 0 | 0 | 0 | 0 | 0 | 0 | 0 | 0 | 0 | |
| £725 | - | - | - | - | - | - | - | - | - | - | - | - | - | - | - | - | |
| €630 | 0 | 0 | 0 | 0 | 0 | 0 | 0 | 0 | 0 | 0 | 0 | 0 | 0 | 0 | 0 | 0 | |
| £335 | - | - | - | - | - | - | - | - | - | - | - | - | - | - | - | - | |
| £1,150 | 0 | 0 | 0 | 0 | 0 | 0 | 0 | 0 | 0 | 0 | 0 | 0 | 0 | 0 | 0 | 0 | |
| £855 | - | - | - | - | - | - | - | - | - | - | - | - | - | - | - | - | |
| £1,260 | 0 | 0 | 0 | 0 | 0 | 0 | 0 | 0 | 0 | 0 | 0 | 0 | 0 | 0 | 0 | 0 | |
| £1,175 | 0 | 0 | 0 | 0 | 0 | 0 | 0 | 0 | 0 | 0 | 0 | 0 | 0 | 0 | 0 | 0 | |
| £495 | - | - | - | - | - | - | - | - | - | - | - | - | - | _ | - | - | |

- 5A2 LED headlights

21 Interior Trims / Transmissions / Steering and Chassis / Seats Interior Trims / Transmissions / Steering and Chassis / Seats 22



| Price | 220d xDrive M Sport | 220d xDrive Luxury | 220d xDrive Sport | 220d xDrive SE* | 220d M Sport | 220d Luxury | 220d Sport | 220d SE* | 218d M Sport | 218d Luxury | 218d Sport | 218d SE | 216d M Sport | 216d Luxury | 216d Sport | 216d SE |
|------------------|---------------------|--------------------|-------------------|-----------------|--------------|-------------|------------|----------|--------------|-------------|------------|---------|--------------|-------------|------------|---------|
| | | | | | | | | | | | | | | | | |
| 0.1 | | | | | | | | | | | | | | | | |
| Std | • | - | - | - | • | - | - | - | • | - | - | - | • | - | - | - |
| \$td £290 | - | - | - | 0 | - | - | - | • | | - | | 0 | - | - | | 0 |
| £290 £240 | - | - | 0 | - | - | - | - | - | - | | 0 | - | - | | - | - |
| £85 | 0 | - | - | | 0 | _ | - | | 0 | | - | _ | 0 | _ | - | |
| Std | - | _ | • | _ | - | _ | • | _ | - | _ | • | _ | - | | • | _ |
| £110 | _ | - | - | 0 | _ | | | 0 | | | - | 0 | | _ | _ | 0 |
| 03 | • | | - | - | | | - | - | | | - | - | * | | - | - |
| Std | 0 | 0 | - | | 0 | 0 | | | 0 | 0 - | _ | | 0 | 0 | _ | |
| | | | | • | - | | - | • | - | | | • | - | | | • |
| £220 | - | - | - | 0 | | - | - | 0 | | - | - | 0 | - | | - | 0 |
| £170 | - | - | 0 | - | - | - | 0 | - | - | - | 0 | - | - | - | 0 | |
| 03 | 0 | 0 | - | - | 0 | 0 | - | - | 0 | 0 | - | - | 0 | 0 | - | - |
| £240 | - | - | 0 | - | - | - | 0 | - | - | - | 0 | - | - | - | 0 | - |
| 03 | - | 0 | - | - | _ | 0 | - | - | - | 0 | - | - | - | 0 | - | - |
| | | | | | | | | | | | | | | | | |
| Std | _ | _ | - | _ | - | _ | - | _ | - | _ | - | _ | - | _ | - | _ |
| Ota - | | | | | | | | | | | | | | | | |
| £1,350 | - | - | - | - | - | - | - | - | - | - | - | - | 0 | 0 | 0 | 0 |
| £1,600 | • | • | • | • | • | • | • | • | 0 | 0 | 0 | 0 | - | _ | - | - |
| Std | _ | _ | - | - | _ | - | _ | _ | - | _ | - | - | _ | _ | _ | - |
| | | | | | | | | | | | | | | | | |
| | | | | | | | | | | | | | | | | |
| £390 | - | 0 | 0 | 0 | - | 0 | 0 | 0 | - | 0 | 0 | 0 | - | 0 | 0 | 0 |
| £150 | 0 | - | - | - | 0 | - | - | | 0 | - | - | - | 0 | - | - | - |
| £240 | • | 0 | 0 | 0 | • | 0 | 0 | 0 | • | 0 | 0 | 0 | • | 0 | 0 | 0 |
| | | | | | | | | | | | | | | | | |
| 93 | 0 | - | - | - | 0 | - | - | - | 0 | - | - | - | 0 | - | - | - |
| Std | • | • | • | • | • | • | • | • | • | • | • | • | • | • | • | • |
| £220 | 0 | 0 | 0 | 0 | 0 | 0 | 0 | 0 | 0 | 0 | 0 | 0 | 0 | 0 | 0 | 0 |
| | | | | | | | | | | | | | | | | |
| | | | | | | | | | | | | | | | | |
| £145 | - | 0 | - | 0 | - | 0 | - | 0 | - | 0 | - | 0 | - | 0 | - | 0 |
| 0405 | | | | _ | | | | | | | | | | | | |
| £195 | 0 | 0 | 0 | 0 | 0 | 0 | 0 | 0 | 0 | 0 | 0 | 0 | 0 | 0 | 0 | 0 |
| n/a [†] | 0 | 0 | 0 | 0 | 0 | 0 | 0 | 0 | 0 | 0 | 0 | 0 | 0 | 0 | 0 | 0 |
| £650 | 0 | 0 | 0 | 0 | 0 | 0 | 0 | 0 | 0 | 0 | 0 | 0 | 0 | 0 | 0 | 0 |
| n/a† | 0 | 0 | 0 | 0 | 0 | 0 | 0 | 0 | 0 | 0 | 0 | 0 | 0 | 0 | 0 | 0 |
| £315 | 0 | 0 | 0 | 0 | 0 | 0 | 0 | 0 | 0 | 0 | 0 | 0 | 0 | 0 | 0 | 0 |
| n/a† | 0 | 0 | 0 | 0 | 0 | 0 | 0 | 0 | 0 | 0 | 0 | 0 | 0 | 0 | 0 | 0 |
| £260 | • | • | • | 0 | • | | | | | | | | | | • | 0 |
| | | | | _ | | 0 | • | 0 | • | • | • | 0 | • | • | | |
| £395 | • | 0 | • | 0 | • | 0 | • | 0 | • | 0 | • | 0 | • | 0 | • | 0 |

• • •

Std

.

Key■ = Standard O = Optional -= Not available Not with = these options are not available for ordering together. ↑ = Included within pack, see page 19-20 for pack information.

1 = Standard on BMW Gran Tourer models. 2 = Third row seats do not receive contrast stitching and in conjunction with PD perforated leather upholstery the third row seating is fitted with colour matched Sensatec artificial leather with no perforations. 3 = Only available and standard on BMW Gran Tourer models. * = BMW Active Tourer models only.

Safety and Technology 24 23 Safety and Technology



| Price | 220d xDrive M Sport | 220d xDrive Luxury | 220d xDrive Sport | 220d xDrive SE* | 220d M Sport | 220d Luxury | 220d Sport | 220d SE* | 218d M Sport | 218d Luxury | 218d Sport | 218d SE | 216d M Sport | 216d Luxury | 216d Sport | 216d SE |
|------------------|---------------------|--------------------|-------------------|-----------------|--------------|-------------|------------|----------|--------------|-------------|------------|---------|--------------|-------------|------------|---------|
| | | | | | | | | | | | | | | | | |
| n/a¹ | 0 | 0 | 0 | 0 | 0 | 0 | 0 | 0 | 0 | 0 | 0 | 0 | 0 | 0 | 0 | 0 |
| £1,070 | 0 | 0 | 0 | 0 | 0 | 0 | 0 | 0 | 0 | 0 | 0 | 0 | 0 | 0 | 0 | 0 |
| £390 | - | - | - | - | - | - | - | - | - | - | - | - | - | - | - | - |
| Std | • | • | • | • | • | • | • | • | • | • | • | • | • | • | • | • |
| €495 | 0 | 0 | 0 | 0 | 0 | 0 | 0 | 0 | 0 | 0 | 0 | 0 | 0 | 0 | 0 | 0 |
| n/a [†] | 0 | 0 | 0 | 0 | 0 | 0 | 0 | 0 | 0 | 0 | 0 | 0 | 0 | 0 | 0 | 0 |
| £1,150 | 0 | 0 | 0 | 0 | 0 | 0 | 0 | 0 | 0 | 0 | 0 | 0 | 0 | 0 | 0 | 0 |
| £855 | - | - | - | - | - | - | - | - | - | - | - | - | - | - | - | - |
| n/a† | 0 | 0 | 0 | 0 | 0 | 0 | 0 | 0 | 0 | 0 | 0 | 0 | 0 | 0 | 0 | 0 |
| £40 | 0 | 0 | 0 | 0 | 0 | 0 | 0 | 0 | 0 | 0 | 0 | 0 | 0 | 0 | 0 | 0 |
| Std | • | • | • | • | • | • | • | • | • | • | • | • | • | • | • | • |
| £680 | 0 | 0 | 0 | 0 | 0 | 0 | 0 | 0 | 0 | 0 | 0 | 0 | 0 | 0 | 0 | 0 |
| n/a† | 0 | 0 | 0 | 0 | 0 | 0 | 0 | 0 | 0 | 0 | 0 | 0 | 0 | 0 | 0 | 0 |
| n/a [†] | 0 | 0 | 0 | 0 | 0 | 0 | 0 | 0 | 0 | 0 | 0 | 0 | 0 | 0 | 0 | 0 |
| Part of 508 | 0 | 0 | 0 | 0 | 0 | 0 | 0 | 0 | 0 | 0 | 0 | 0 | 0 | 0 | 0 | 0 |
| £295 | 0 | 0 | 0 | 0 | 0 | 0 | 0 | 0 | 0 | 0 | 0 | 0 | 0 | 0 | 0 | 0 |
| n/a [†] | 0 | 0 | 0 | 0 | 0 | 0 | 0 | 0 | 0 | 0 | 0 | 0 | 0 | 0 | 0 | 0 |
| Std | • | • | • | • | • | • | • | • | • | • | • | • | • | • | • | • |
| Std | • | • | • | • | • | • | • | • | • | • | • | • | • | • | • | • |
| £290 | 0 | 0 | 0 | 0 | 0 | 0 | 0 | 0 | 0 | 0 | 0 | 0 | 0 | 0 | 0 | 0 |
| n/a [†] | 0 | 0 | 0 | 0 | 0 | 0 | 0 | 0 | 0 | 0 | 0 | 0 | 0 | 0 | 0 | 0 |
| £75 | 0 | 0 | 0 | 0 | 0 | 0 | 0 | 0 | 0 | 0 | 0 | 0 | 0 | 0 | 0 | 0 |
| n/a [†] | 0 | 0 | 0 | 0 | 0 | 0 | 0 | 0 | 0 | 0 | 0 | 0 | 0 | 0 | 0 | 0 |

25 Exterior Equipment / Interior Equipment Exterior Equipment / Interior Equipment 26



EXTERIOR EQUIPMENT

| Automatic tailgate | 316 | • | • | • | • | • | • | • | • | • | • | • | • | • |
|---|-----|---|---|---|---|---|---|---|---|---|---|---|---|---|
| Bike rack preparation Not with 235 | 3AR | 0 | 0 | 0 | 0 | 0 | 0 | 0 | 0 | - | - | - | - | - |
| Comfort Access | 322 | 0 | 0 | 0 | 0 | 0 | 0 | 0 | 0 | 0 | 0 | 0 | 0 | 0 |
| eDrive exterior sound | 4U9 | - | - | - | - | - | - | - | - | 0 | 0 | 0 | 0 | 0 |
| Electric folding exterior mirrors | 313 | 0 | 0 | 0 | 0 | 0 | 0 | 0 | 0 | 0 | 0 | 0 | 0 | 0 |
| Exterior mirrors – electrically folding with anti-dazzle Includes 313 | 430 | 0 | 0 | 0 | 0 | 0 | 0 | 0 | 0 | 0 | 0 | 0 | 0 | 0 |
| As part of ZBV | | 0 | 0 | 0 | 0 | 0 | 0 | 0 | 0 | 0 | 0 | 0 | 0 | 0 |
| Exterior trim, Chromeline | 346 | 0 | 0 | - | - | 0 | 0 | - | - | 0 | - | - | 0 | - |
| | | - | - | • | 0 | - | - | • | 0 | - | • | 0 | - | 0 |
| Exterior trim, High-gloss Shadowline | 760 | 0 | 0 | 0 | • | 0 | 0 | 0 | • | 0 | 0 | • | 0 | • |
| iPerformance Exterior styling – deletion | 3DE | - | - | - | - | - | - | - | - | • | • | • | • | • |
| iPerformance Exterior styling package Comprises: - BMW i Blue surround to the BMW badge in the alloy wheel centre cap - Kidney grille with BMW i Blue design Not with 3DE | ZES | - | - | - | - | - | - | - | - | 0 | 0 | 0 | 0 | 0 |
| Mirror caps, Black | 3BE | - | 0 | - | - | - | 0 | - | - | 0 | - | - | 0 | - |
| Model designation deletion | 320 | 0 | 0 | 0 | 0 | 0 | 0 | 0 | 0 | 0 | 0 | 0 | 0 | 0 |
| Model designation deletion | 3DZ | - | - | - | 0 | - | - | - | 0 | - | - | 0 | - | 0 |
| Roof rails, Black ¹ Not with 3AT | ЗАА | 0 | 0 | 0 | 0 | 0 | 0 | 0 | 0 | 0 | 0 | 0 | 0 | 0 |
| Roof rails, Matt Aluminium Not with 3AA | 3AT | 0 | 0 | 0 | 0 | 0 | 0 | 0 | 0 | 0 | 0 | 0 | 0 | 0 |
| Run-flat tyres Only in combination and included with specific alloy wheel ² | 258 | 0 | 0 | 0 | 0 | 0 | 0 | 0 | 0 | 0 | 0 | 0 | 0 | 0 |
| Towbar, detachable | 235 | 0 | 0 | 0 | 0 | 0 | 0 | 0 | 0 | - | - | - | - | - |

INTERIOR EQUIPMENT

| Air conditioning, automatic with two-zone control | 534 | • | • | • | • | • | • | • | • | • | • | • | • | • |
|---|-----|---|---|---|---|---|---|---|---|---|---|---|---|---|
| Extended lighting ¹ | 563 | 0 | 0 | 0 | 0 | 0 | 0 | 0 | 0 | 0 | 0 | 0 | 0 | 0 |
| Extended storage | 493 | • | • | • | • | • | • | • | • | • | • | • | • | • |
| Folding tray tables, rear | 4UV | 0 | 0 | 0 | 0 | 0 | 0 | 0 | 0 | 0 | 0 | 0 | 0 | 0 |
| Headlining, Anthracite | 775 | 0 | 0 | 0 | • | 0 | 0 | 0 | • | 0 | 0 | • | 0 | • |
| Luggage compartment separating net | 413 | 0 | 0 | 0 | 0 | 0 | 0 | 0 | 0 | 0 | 0 | 0 | 0 | 0 |
| Panoramic glass sunroof | 402 | 0 | 0 | 0 | 0 | 0 | 0 | 0 | 0 | 0 | 0 | 0 | • | • |
| Rear-view mirror, automatically dimming | 431 | • | • | • | • | • | • | • | • | • | • | • | • | • |
| Ski bag | 4UY | 0 | 0 | 0 | 0 | 0 | 0 | 0 | 0 | 0 | 0 | 0 | 0 | 0 |
| Smoker's package | 441 | 0 | 0 | 0 | 0 | 0 | 0 | 0 | 0 | 0 | 0 | 0 | 0 | 0 |
| Sun protection glass | 420 | 0 | 0 | 0 | 0 | 0 | 0 | 0 | 0 | 0 | 0 | 0 | 0 | 0 |

| Price | 220d xDrive M Sport | 220d xDrive Luxury | 220d xDrive Sport | 220d xDrive SE* | 220d M Sport | 220d Luxury | 220d Sport | 220d SE* | 218d M Sport | 218d Luxury | 218d Sport | 218d SE | 216d M Sport | 216d Luxury | 216d Sport | 216d SE |
|------------------|---------------------|--------------------|-------------------|-----------------|--------------|-------------|------------|----------|--------------|-------------|------------|---------|--------------|-------------|------------|---------|
| | | | | | | | | | | | | | | | | |
| Std | • | • | • | • | • | • | • | • | • | • | • | • | • | • | • | • |
| £160 | 0 | 0 | 0 | 0 | 0 | 0 | 0 | 0 | 0 | 0 | 0 | 0 | 0 | 0 | 0 | 0 |
| £350 | 0 | 0 | 0 | 0 | 0 | 0 | 0 | 0 | 0 | 0 | 0 | 0 | 0 | 0 | 0 | 0 |
| 083 | - | - | - | - | - | - | - | - | - | - | - | - | - | - | - | - |
| £190 | 0 | 0 | 0 | 0 | 0 | 0 | 0 | 0 | 0 | 0 | 0 | 0 | 0 | 0 | 0 | 0 |
| £420 | 0 | 0 | 0 | 0 | 0 | 0 | 0 | 0 | 0 | 0 | 0 | 0 | 0 | 0 | 0 | 0 |
| n/a [†] | 0 | 0 | 0 | 0 | 0 | 0 | 0 | 0 | 0 | 0 | 0 | 0 | 0 | 0 | 0 | 0 |
| £130 | - | - | 0 | 0 | - | - | 0 | 0 | - | - | 0 | 0 | - | _ | 0 | 0 |
| 20 | 0 | • | - | - | 0 | • | - | • | 0 | • | - | - | 0 | • | - | - |
| £180 | • | 0 | 0 | 0 | • | 0 | 0 | 0 | • | 0 | 0 | 0 | • | 0 | 0 | 0 |
| Std | - | - | - | - | - | - | - | - | - | - | - | - | - | - | - | - |
| | | | | | | | | | | | | | | | | |
| 03 | - | - | 0 | - | - | - | 0 | - | - | - | 0 | - | - | - | 0 | - |
| 03 | 0 | 0 | 0 | 0 | 0 | 0 | 0 | 0 | 0 | 0 | 0 | 0 | 0 | 0 | 0 | 0 |
| 03 | 0 | - | - | - | 0 | - | - | - | 0 | - | - | - | 0 | - | - | - |
| £170 | 0 | 0 | 0 | 0 | 0 | 0 | 0 | 0 | 0 | 0 | 0 | 0 | 0 | 0 | 0 | 0 |
| £245 | 0 | 0 | 0 | 0 | 0 | 0 | 0 | 0 | 0 | 0 | 0 | 0 | 0 | 0 | 0 | 0 |
| 93 | 0 | 0 | 0 | 0 | 0 | 0 | 0 | 0 | 0 | 0 | 0 | 0 | 0 | 0 | 0 | 0 |
| 2600 | 0 | 0 | 0 | 0 | 0 | 0 | 0 | 0 | 0 | 0 | 0 | 0 | 0 | 0 | 0 | 0 |
| | | | | | | | | | | | | | | | | |
| Std | • | • | • | • | • | • | • | • | • | • | • | • | • | • | • | • |
| £220 | 0 | 0 | 0 | 0 | 0 | 0 | 0 | 0 | 0 | 0 | 0 | 0 | 0 | 0 | 0 | 0 |
| Std | • | • | • | • | • | • | • | • | • | • | • | • | • | • | • | • |
| £145³ / £190⁴ | 0 | 0 | 0 | 0 | 0 | 0 | 0 | 0 | 0 | 0 | 0 | 0 | 0 | 0 | 0 | 0 |
| £150 £105 | 0 | 0 | 0 | 0 | 0 | 0 | 0 | 0 | 0 | 0 | 0 | 0 | 0 | 0 | 0 | 0 |
| £105 £945 | 0 | 0 | 0 | 0 | 0 | 0 | 0 | 0 | 0 | 0 | 0 | 0 | 0 | 0 | 0 | 0 |
| Std | • | • | • | • | • | • | • | • | • | • | • | • | • | • | • | • |
| | _ | | | | | | | | | | | - | | - | | - |
| | 0 | 0 | 0 | 0 | 0 | 0 | 0 | 0 | 0 | 0 | 0 | 0 | 0 | 0 | 0 | 0 |
| £90 £25 | 0 | 0 | 0 | 0 | 0 | 0 | 0 | 0 | 0 | 0 | 0 | 0 | 0 | 0 | 0 | 0 |

27 Steering Wheels / Audio and Communication Steering Wheels / Audio and Communication



| Price | 220d xDrive M Sport | 220d xDrive Luxury | 220d xDrive Sport | 220d xDrive SE* | 220d M Sport | 220d Luxury | 220d Sport | 220d SE* | 218d M Sport | 218d Luxury | 218d Sport | 218d SE | 216d M Sport | 216d Luxury | 216d Sport | 216d SE |
|------------------|---------------------|--------------------|-------------------|-----------------|--------------|-------------|------------|----------|--------------|-------------|------------|---------|--------------|-------------|------------|---------|
| FIICE | N | N | N | N | N | N | N | N | (4 | N | N | N | N | N | N | N |
| | | | | | | | | | | | | | | | | |
| Std | • | - | - | - | • | - | - | - | • | - | - | | • | - | - | - |
| £160 | 0 | 0 | 0 | 0 | 0 | 0 | 0 | 0 | 0 | 0 | 0 | 0 | 0 | 0 | 0 | 0 |
| n/a† | 0 | 0 | 0 | 0 | 0 | 0 | 0 | 0 | 0 | 0 | 0 | 0 | 0 | 0 | 0 | 0 |
| Std | - | • | • | • | - | • | • | • | - | • | • | • | - | • | • | • |
| | | | | | | | | | | | | | | | | |
| £235 | 0 | 0 | 0 | 0 | 0 | 0 | 0 | 0 | 0 | 0 | 0 | 0 | 0 | 0 | 0 | 0 |
| Std | • | • | • | • | • | • | • | • | • | • | • | • | • | • | • | • |
| Std | • | • | • | • | • | • | • | • | • | • | • | • | • | • | • | • |
| n/a [†] | 0 | 0 | 0 | 0 | 0 | 0 | 0 | 0 | 0 | 0 | 0 | 0 | 0 | 0 | 0 | 0 |
| Std | • | • | • | • | • | • | • | • | • | • | • | • | • | • | • | • |
| Std | • | • | • | • | • | • | • | • | • | • | • | • | • | • | • | • |
| Std | - | - | - | - | - | - | - | - | - | - | - | - | - | - | - | - |
| Std | • | • | • | • | • | • | • | • | • | • | • | • | • | • | • | • |
| £395 | 0 | 0 | 0 | 0 | 0 | 0 | 0 | 0 | 0 | 0 | 0 | 0 | 0 | 0 | 0 | 0 |
| n/a [†] | 0 | 0 | 0 | 0 | 0 | 0 | 0 | 0 | 0 | 0 | 0 | 0 | 0 | 0 | 0 | 0 |
| £240 | 0 | 0 | 0 | 0 | 0 | 0 | 0 | 0 | 0 | 0 | 0 | 0 | 0 | 0 | 0 | 0 |
| £295 | 0 | 0 | 0 | 0 | 0 | 0 | 0 | 0 | 0 | 0 | 0 | 0 | 0 | 0 | 0 | 0 |
| £600 | 0 | 0 | 0 | 0 | 0 | 0 | 0 | 0 | 0 | 0 | 0 | 0 | 0 | 0 | 0 | 0 |
| Std | • | • | • | • | • | • | • | • | • | • | • | • | • | • | • | • |
| Std | • | • | • | • | • | • | • | • | • | • | • | • | • | • | • | • |
| 03 | 0 | 0 | 0 | 0 | 0 | 0 | 0 | 0 | 0 | 0 | 0 | 0 | 0 | 0 | 0 | 0 |

Key

■ Standard o = Optional Only with = these options must be ordered together.

1 = Requires a free BMW ConnectedDrive account.

2 = Compatibility and functions may vary due to the model year of the iPhone® and the version of software installed on it. Functions using a data connection will use data from the SIM card in the iPhone®. Additional data charges may be applied by the mobile network provider.

3 = Active for 3 years, renewable thereafter.
4 = Please note, the purchase of Apple CarPlay via the ConnectedDrive store is not available after production.

5 = Active for the life of the vehicle.
6 = Features the full functionality of Remote Services for the lifetime of the vehicle.
7 = The eDrive services have a runtime of five years.

8 = Data subscription costs apply and must be purchased separately.

* = BMW Active Tourer models only.

† = Included within pack, see page 19-20 for pack information.

29 Light Alloy Wheels Light Alloy Wheels 30



LIGHT ALLOY WHEELS


| LIGHT ALLOY WHEELS | | | | | | | | | | | | | | |
|--|-----|---|---|---|---|---|---|---|---|---|---|---|---|---|
| 16" Double-spoke style 473 | 2U6 | 0 | - | - | - | 0 | - | - | - | - | - | - | - | - |
| 16" Double-spoke style 473 with run-flat tyres | 26L | 0 | - | - | - | 0 | - | - | - | - | - | - | - | - |
| 16" Turbine style 472 | 2G3 | 0 | - | - | - | 0 | - | - | - | - | - | - | - | - |
| 16" Turbine style 472 with run-flat tyres | 27H | 0 | - | - | - | 0 | - | - | - | - | - | - | - | - |
| 16" V-spoke style 471 | 2FX | • | - | - | - | • | - | - | - | - | - | - | - | - |
| 16" V-spoke style 471 with run-flat tyres | 23Y | 0 | - | - | - | 0 | - | - | - | - | - | - | - | - |
| 17" Double-spoke style 385 | 2U9 | 0 | - | - | - | 0 | - | - | - | - | - | - | 0 | - |
| | | - | 0 | 0 | - | _ | 0 | 0 | - | 0 | 0 | - | - | - |
| 17" Double-spoke style 385 with run-flat tyres | 24V | 0 | - | - | - | 0 | - | - | - | - | - | - | - | - |
| | | - | 0 | 0 | - | - | 0 | 0 | - | 0 | 0 | - | 0 | - |
| 17" Double-spoke style 549 | 26M | - | • | - | - | - | • | - | - | • | - | - | • | - |
| 17" Double-spoke style 549 with run-flat tyres | 24U | - | 0 | - | - | - | 0 | - | - | 0 | - | - | 0 | - |
| 17" Multi-spoke style 546 | 25R | 0 | - | - | - | 0 | - | - | - | - | - | - | - | - |
| | - | - | 0 | 0 | _ | - | 0 | 0 | _ | 0 | 0 | - | 0 | - |
| 17" Multi-spoke style 546 with run-flat tyres | 29A | 0 | - | - | - | 0 | - | - | - | - | - | - | - | - |
| | | - | 0 | 0 | _ | - | 0 | 0 | - | 0 | 0 | - | 0 | - |
| 17" Multi-spoke style 547 | 25S | - | - | • | - | - | - | • | - | - | • | - | - | - |
| 17" Multi-spoke style 547 with run-flat tyres | 29B | - | - | 0 | - | - | - | 0 | - | - | 0 | - | - | - |
| 17" V-spoke style 479 | 2FY | 0 | - | - | - | 0 | - | - | - | - | - | - | - | - |
| 17" V-spoke style 479 with run-flat tyres | 23Z | 0 | - | - | - | 0 | - | - | - | - | - | - | _ | - |
| | | - | 0 | 0 | - | - | 0 | 0 | - | 0 | 0 | - | 0 | - |
| 18" M Double-spoke style 486 with run-flat tyres | 20P | - | - | - | • | - | - | - | • | - | - | • | - | • |
| 18" Star-spoke style 512 with run-flat tyres | 25M | 0 | - | - | - | 0 | - | - | - | - | - | - | - | - |
| | | - | 0 | 0 | - | - | 0 | 0 | - | 0 | 0 | - | 0 | - |
| 18" Y-spoke style 484 with run-flat tyres | 28D | 0 | - | - | - | 0 | - | - | - | - | - | - | _ | - |
| | | - | 0 | 0 | - | - | 0 | 0 | - | 0 | 0 | - | 0 | - |

















•

•

220d xDrive M Sport

Price

£180

£180

Std

£180

£495

£0²

£675

£180 Std

£180

£495

£675

£180 Std

£180

£495 £675

£180

Std

£1,095

£1,095

£545

£545

220d xDrive Luxury

220d xDrive Sport

220d xDrive SE*

220d M Sport

220d Luxury

220d Sport

16" Double-spoke style 473 16" Turbine style 472

16" V-spoke style 471

17" Double-spoke style 385 17" Double-spoke style 549

17" V-spoke style 479

216d M Sport

216d Sport

216d SE

218d Luxury

218d Sport

218d SE

218d M Spor

220d SE*

18" M Double-spoke style 486 18" Star-spoke style 512

31 360° ELECTRIC BMW Service Inclusive & Trackstar 32



225xe M Sport Pre

Price

360° ELECTRIC

| Digital Charging Service – 12 months subscription¹ | • | • | • | • | • | n/a |
|--|---|---|---|---|---|--------------------|
| Home charging: BMW i Wallbox Connect (32 Amp) with Standard Installation ² | 0 | 0 | 0 | 0 | 0 | From £825+ |
| Home charging: BMW i Wallbox Plus (32 Amp) with Standard Installation ² | 0 | 0 | 0 | 0 | 0 | From £570+ |
| Public Charging: BMW i AC Rapid Charge Cable (5 metre length) – Max 32 Amp 3-phase public charging cable, Type 2 connectors | 0 | 0 | 0 | 0 | 0 | £237 |
| Public Charging: BMW i AC Fast Charge Cable (5 metre length) – Max 32 Amp 1-phase public charging cable, Type 2 connectors | 0 | 0 | 0 | 0 | 0 | £165 |
| Public Charging: BMW i AC Fast Charge Cable (8 metre length) – Max 32 Amp 1-phase public charging cable, Type 2 connectors | 0 | 0 | 0 | 0 | 0 | £195 |
| Public charging: ChargeNow - Pay as you go charging ³ | 0 | 0 | 0 | 0 | 0 | £7.85 per month |
| Assistance Services | • | • | • | • | • | n/a |
| – BMW i Mobile Care | | | | | | |
| - Battery Warranty | | | | | | |
| - Vehicle Warranty | | | | | | |

BMW SERVICE INCLUSIVE & TRACKSTAR.



BMW SERVICE INCLUSIVE.


Package covering the following service items for a period of 3 years / 36,000 miles.1

- Oil service
- Renew air filter
- Renew fuel filter (diesel models only)
- Renew microfilter
- Renew spark plugs (petrol models only)

Price from £299

BMW SERVICE INCLUSIVE BENEFITS.

- Inflation proof service pricing
- Official BMW Service history provided
- Only trained BMW Technicians will operate on your vehicle
- Only genuine BMW parts used



BMW TRACKSTAR.

Locate and recover your vehicle if it is stolen with BMW Trackstar or BMW Trackstar Advance.

BMW Trackstar price from £3992 **BMW Trackstar Advance** price from £649²

BMW TRACKSTAR BENEFITS.

- 24/7 Trackstar Monitoring Centre
- Thatcham accredited
- Integrated motion sensor
- Pan-European protection



o = Optional /= Indicates 'or' += Subject to OLEV subsidy and qualification which may be liable to change. For more information please see www.charging.bmwgroup.com/web/360electric-uk 1 = 12 months subscription from production date only, renewable thereafter for £45 per annum via the ConnectedDrive Store.

2 = Includes 3 year warranty. 3 = Available as a stand alone service. Terms and Conditions apply, find out more at www.chargenow.com * = BMW Active Tourer models only.

The design of the charging cable may vary from image shown. Content correct at time of going to print. Prices subject to change. 33 Code Glossary

BMW ConnectedDrive Services 34

CODE GLOSSARY.

| 1AG | Larger fuel tank capacity | 459 | Seat adjustment – front, electric with driver memory | 5DD | Car jack |
|-----|--|-----|--|-------|---|
| 205 | Automatic transmission | 481 | Sport seats, front | 5DF | Active Cruise Control with Stop&Go function |
| 216 | Servotronic | 488 | Lumbar support, driver and | 5DP | Park Assist |
| 223 | Adaptive suspension | 400 | front passenger | 610 | Head-up Display |
| 225 | M Sport suspension deletion | 493 | Extended storage | 654 | DAB tuner |
| 235 | Towbar, detachable | 494 | Seat heating for driver and front passenger | 674 | Loudspeaker system – |
| 248 | Steering wheel heating | | | 074 | harman/kardon |
| 255 | Sport leather steering wheel, | 4FD | Sliding rear seat bench | 676 | Loudspeaker system – |
| | three-spoke | 4FK | Foldable backrest, passenger seat | | BMW Advanced |
| 258 | Run-flat tyres | 4FS | Interior trim, Oxide Silver | 6AC | BMW Emergency Call |
| 2TB | Sport automatic transmission | 4FZ | Interior trim, Fineline Tide wood with | 6AE | BMW TeleServices |
| 2TC | Sport Dual-clutch automatic transmission | | Pearl Chrome finisher | 6AK | BMW Online Services |
| 2TF | Dual-clutch automatic transmission | 4LR | Interior trim, Fineline Stream wood with Pearl Chrome finisher | 6AM | Real Time Traffic Information (RTTI) |
| 2VL | | 4LS | Interior trim, Brushed Aluminium with | 6AN | Concierge Services |
| | Variable Sport steering | | Pearl Chrome finisher | 6AP | Remote Services |
| 300 | Space-saver spare wheel | 4LU | Interior trim, High-gloss Black with | 6AU | Connected eDrive Services |
| 313 | Electric folding exterior mirrors | | Pearl Chrome finisher | 6CP | Apple CarPlay® preparation |
| 316 | Automatic tailgate | 4U9 | eDrive exterior sound | 6NW | Enhanced Bluetooth with wireless charging |
| 320 | Model designation deletion | 4UB | Third row seating | 6UN | BMW Navigation |
| 322 | Comfort Access | 4UV | Folding tray tables, rear | 6UP | BMW Navigation Plus |
| 346 | Exterior trim, Chromeline | 4UY | Ski bag | 6WD | 3 |
| 3AA | Roof rails, Black | 4WE | Interior trim, Aluminium Hexagon with Pearl Chrome finisher | | WiFi hotspot preparation |
| 3AG | Reversing Assist camera | 507 | Park Distance Control (PDC), rear | 704 | M Sport suspension |
| 3AR | Bike rack preparation | | , , | 710 | M Sport steering wheel |
| 3AT | Roof rails, Matt Aluminium | 508 | Park Distance Control (PDC), front and rear | 760 | Exterior trim, High-gloss Shadowline |
| 3BE | Mirror caps, Black | 521 | Rain sensor with automatic | 775 | Headlining, Anthracite |
| 3DE | iPerformance Exterior styling – | | headlight activation | ZBC | Comfort pack |
| | deletion | 534 | Air conditioning, automatic with two-zone control | ZBD | Driver pack |
| 3DZ | Model designation deletion – side | 544 | Cruise control with braking function | ZBT | Tech pack |
| 402 | Panoramic glass sunroof | | ŭ | ZBV | Vision pack |
| 413 | Luggage compartment separating net | 552 | BMW Icon Adaptive LED Headlights | ZES | iPerformance exterior styling package |
| 420 | Sun protection glass | 563 | Extended lighting | EG | Grid cloth upholstery |
| 430 | Exterior mirrors – electrically folding | 5A1 | LED foglights, front | KC | Sensatec upholstery |
| 430 | with anti-dazzle | 5A2 | LED headlights | KF | Cloth / Sensatec upholstery |
| 431 | Rear-view mirror, automatically dimming | 5AR | Traffic Jam Assist | LC/PD | Dakota leather upholstery |
| | | 5AS | Driving Assistant | met | Metallic paintwork |
| 441 | Smoker's package | 5AT | Driving Assistant Plus | uni | Non-metallic paintwork |

BMW CONNECTED DRIVE SERVICES.

BMW ConnectedDrive keeps driver and vehicle connected with the outside world. Digital services, driver-focused technologies and driver assistance systems provide more comfort, more entertainment and more safety. Increase your driving pleasure – with BMW ConnectedDrive.

For further information on BMW ConnectedDrive and the General Terms and Conditions of Service for ConnectedDrive, please see: www.bmw.co.uk/connecteddrive-information

The BMW ConnectedDrive Hotline is available on: +44 (0) 800 561 0555 from Monday to Friday 8am - 7pm and Saturday to Sunday 9am - 5pm.



General information

BMW (UK) Ltd, Summit ONE, Summit Avenue, Farnborough, Hampshire, GU14 0FB (hereinafter referred to as "BMW") provides the customer with certain vehicle-related information and assistance functions (hereinafter called "Services") under the name of "BMW ConnectedDrive". BMW (UK) Limited is the data controller. BMW collects, stores or processes car-related data in compliance with applicable law and only to the extent necessary to provide the Services. BMW does not collect, store or process personal data in course of the Services – except where this is explicitly stated in the following description of the individual Services. In the case of Services that require personal data to be collected, stored and processed so that such Services can actually be provided, BMW informs customers of this in advance by providing this data protection notice. The Services are provided by means of a SIM card installed in the vehicle.

BMW ConnectedDrive Services

The BMW ConnectedDrive Services "TeleServices" (6AE) and "BMW Emergency Call" (6AC) are activated at the point of vehicle production. All other BMW ConnectedDrive Services require your BMW vehicle to be registered against a BMW ConnectedDrive account before they can be used in the vehicle.

BMW ConnectedDrive Services duration

| BMW Connected+ | 1 year |
|---|--|
| Online Entertainment (6FV) | 1 year |
| Apple CarPlay® preparation (6CP) | 3 years |
| BMW Online Services (6AK) | 3 years |
| Concierge Services (6AN) | 3 years |
| Microsoft Office 365 (ZME) | 3 years |
| Real Time Traffic Information (6AM) | 3 years |
| Connected eDrive Services (6AU) – BMW 225xe models only | 5 years |
| BMW Emergency Call (6AC) | Active for the lifetime of the vehicle |
| BMW TeleServices (6AE) | Active for the lifetime of the vehicle |
| Remote Services (6AP) | Active for the lifetime of the vehicle |

Availability of the Service

The complete range of Services is only available for customers whose vehicles are approved in United Kingdom, and only within United Kingdom.

"BMW Emergency Call" (6AC) is available to customers in United Kingdom, Germany, Austria, Italy, San Marino, Vatican, France, Monaco, Switzerland, Liechtenstein, Belgium, Luxembourg, the Netherlands, Ireland, Spain, Andorra, Portugal, Sweden, Norway, Czech Republic, Poland, Turkey and Russia "TeleServices" (6AE), "Concierge services" (6AN), "Remote Services" (6AP) and "BMW Online" (6AK) can be accessed on any mobile communication network in Europe. When used abroad, the range and characteristics of the service may vary from the range and characteristics described above and may vary from country to country. "Real Time Traffic Information" (6AM) is available in United Kingdom, Germany, Austria, Italy, France, the Netherlands, Switzerland, Belgium, Republic of Ireland, Spain, Portugal, Sweden and Norway. "Online Entertainment" (6FV) is available for use in United Kingdom, Germany, France, Italy, Spain, Belgium, Luxembourg, the Netherlands, Austria and Switzerland.

Deactivation

The customer may have the BMW ConnectedDrive Services "TeleServices" (6AE) and "BMW Emergency Call" (6AC) deactivated at any time at an authorised BMW Centre, a regional BMW branch or an authorised BMW workshop. Deactivation of this Service will also deactivate the SIM card installed in the vehicle. **This results in the Emergency Call in the vehicle also not functioning.** The other Services can also be deactivated by the customer (from August 2014) via the BMW ConnectedDrive Customer Portal ("My BMW ConnectedDrive").



The Ultimate Driving Machine

More about BMW Tel. 0800 325 600 www.bmw.co.uk

