

WORLD'S MOST POWERFUL ALL PURPOSE 4-WHEEL DRIVE VEHICLE!



Comfortable riding over the roughest terrain on deep, foam rubber seats in the Land Cruiser's weather-proof cab. An efficiently designed instrument panel keeps you well-informed at a glance. The gear shift is on the steering column to increase floor space.



The Land Cruiser is the only 135 HP, 6-cylinder, all purpose 4-wheel drive utility vehicle available in the world. All this extra power—nearly twice that of its nearest competitor—sees you safely over sand, swamp, snow or slush. Climb steeper grades, cross rocky streams and make turnpike speeds along the highway. Carry heavier cargoes. Hitch the winch and the Land Cruiser will haul you up mountain sides steeper than the 54% grades it climbs under its own power.



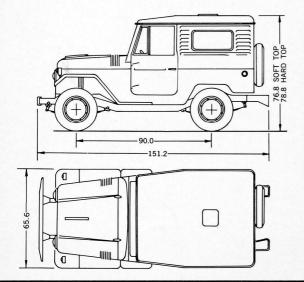
DIMENSIONS AND WEIGHT

Overall length	151.2 inches
width	65.6 inches
height	76.8 inches (soft top)
	78.8 inches (hard top)
Wheelbase	90.0 inches
Tread, front	55.3 inches
rear	53.1 inches

 Curb weight
 3263 lbs. (soft top)

 3427 lbs. (hard top)


 Ground clearance
 7.9 inches



Dependable and economical, the F-Type 6-cylinder engine packs 135 HP.

ENGINE - Model F gasoline engine, 4-cycle. Valve-in-head.


No. of cylinders	6
Bore and stroke	
Displacement	
Compression Ratio	
Gross HP	
Maximum Torque	
Battery	
Fuel Tank Capacity	18.5 U.S. Gallons
Rear axle ratio	
Steering ratio	
Turning radius	
Tires	



STANDARD EQUIPMENT


Complete Canvas Top, Doors, Curtains (soft top models) Hi-Lo Range 4-Wheel Drive Transfer Control on Dash **Hub Caps** Tool Box Lock Front and Rear Passenger Seats Hydraulic Clutch Locking Gas Cap Reinforced Oil Pan Choice of three Rear Tail Gates Rear Electrical Socket for **Trailer Connection Opening Door Windows** Flashing Directional Signals Ventilating Windshield Side Cowl Ventilators

Two Front Towing Hooks Rear Pintle Hook Outside Rearview Mirror



Here's the secret of the Land Cruiser's ability to ford streams. The ignition system is fully waterproofed.

Rugged and proven, the Land Cruiser's all-steel chassis is built for rough handling. Tough semi-elliptic leaf springs, and single acting, hydraulic shock absorbers give a comfortable, sure-footed ride. Extra strength is built into every component: front and rear axles and tie rod ends, for example, are induction heated. The Land Cruiser is the sturdiest all purpose 4-wheel drive vehicle in the world.





Oil Filter Fuel Filter Oil Bath Air Cleaner

TOYOTA MOTOR DISTRIBUTORS, INC.

LOS ANGELES, SAN FRANCISCO, CHICAGO, NEWARK

Toyota's policy is one of continual improvement in design and manufacture. The specifications and equipment described in this publication are thus subject to change without notice.